# **SPS / XCEL ENERGY: ECONOMIC & RURAL DEVELOPMENT & POLICY COMMITTEE**

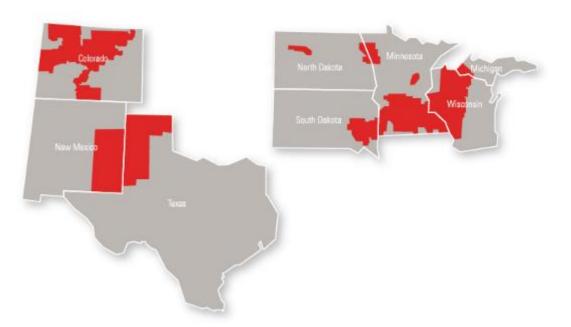
8/21/2024 Farmington, NM

**Zoe Lees - Regional Vice President, Regulatory Policy** 

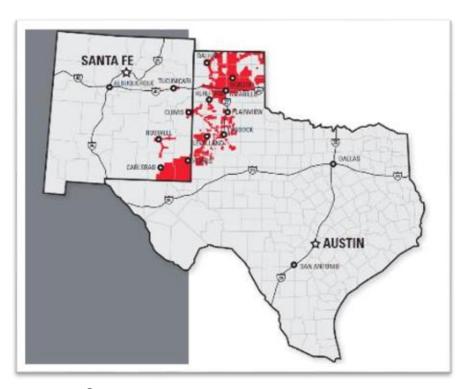
**Justin Smiley – Director, Customer Relations** 



# Who is Xcel Energy & Southwestern Public Service Company



Xcel Energy is a major U.S. regulated electric and natural gas delivery company that serves approximately 3.8 million electricity and 2.2 million natural gas customers across parts of eight Midwestern and Western states.

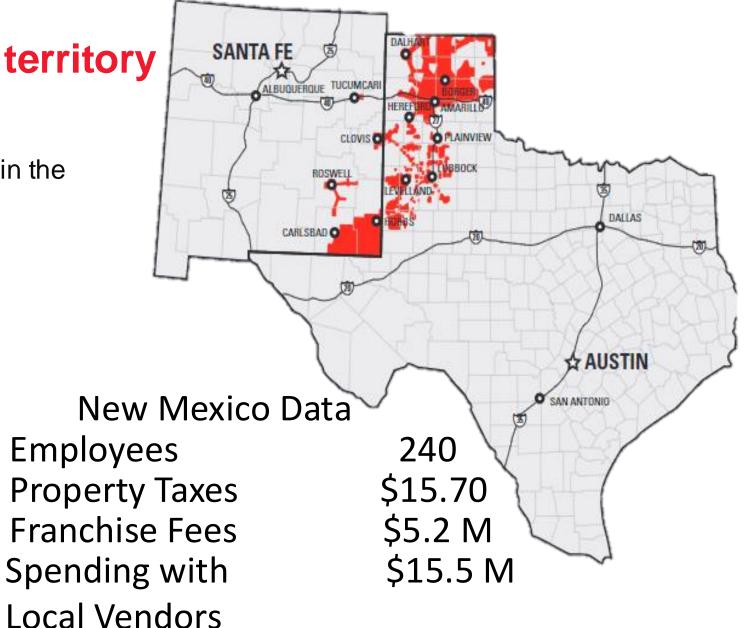


403,000 Customers 99.96% Electric Reliability 5,100MW Generation Capacity 41,000 Miles of Transmission Lines 24,000 Miles of Distribution Line

# **SPS New Mexico service territory**

SPS serves approx. 126,000 customers in the following 16 towns in New Mexico:

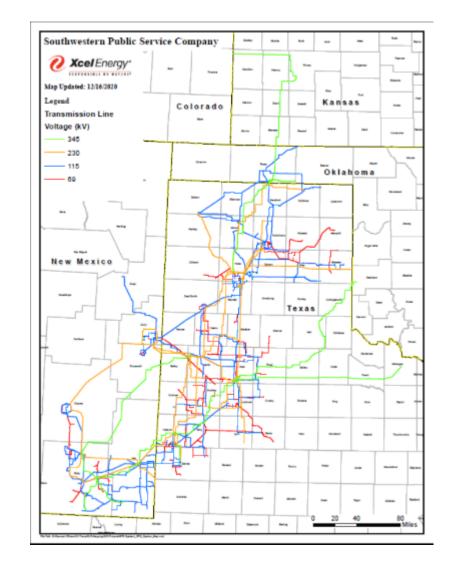
Artesia	Carlsbad	
Clovis	Dexter	
Eunice	Hagerman	
Hobbs	Jal	
Lake Arthur	Loving	
Malaga	Otis	
Portales	Roswell	
Texico	Tucumcari	



### **Texas & New Mexico Power Grid** North American power grids



### **SPS Transmission System**



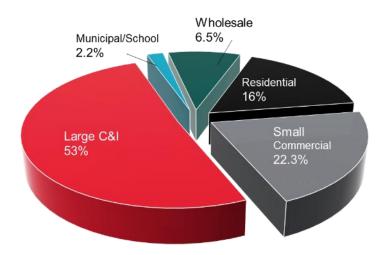
4

### **Customer's Service in New Mexico** 2024 SPS C&I Sales

- SPS serves a predominately Commercial & Industrial load
  >50% of sales are to the oil and gas industry
- 2023 Sales are strong with 4.5% increase over 2022
- New Mexico MWh Sales continue to grow with development in Lea and Eddy County – 700MW+ over 10 years
  - 1300MW+ of new load requested by 2027



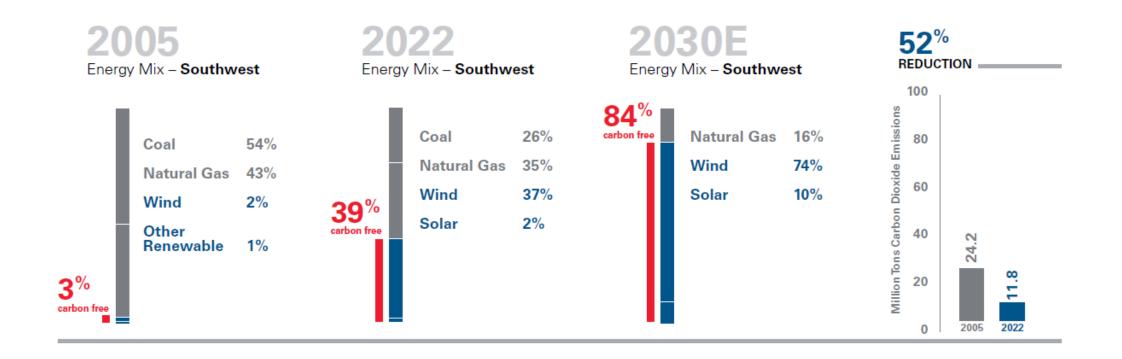
Oil and Gas production rates are paralleling load growth on the Southeastern New Mexico Electrical Grid ELECTRICITY SALES



State MWh sales split 65.6% Texas 34.4% New Mexico



# **Transforming Our Energy Mix**



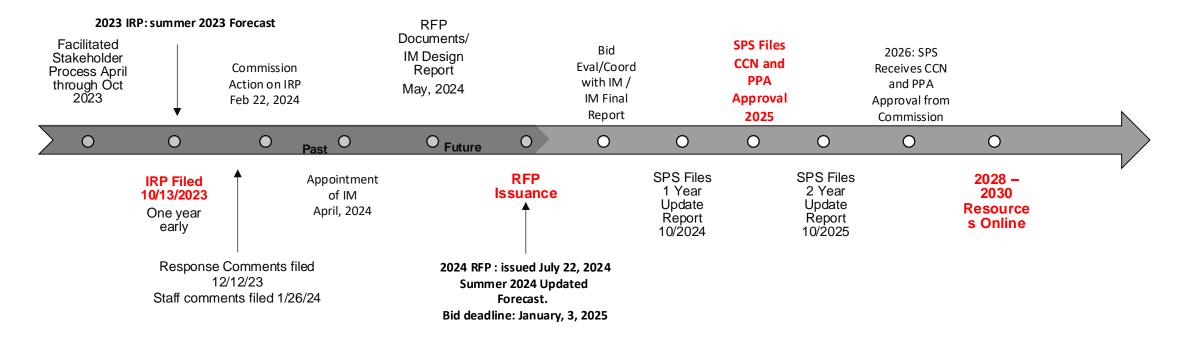
## **IRP/RFP UPDATE**



© 2024 Xcel Energy







# 2023 IRP/2024 RFP Timeline and Regulatory Process

# SPS New Mexico All-source RFP Filed July 22, 2024

	2027	2028	2029	2030
Summer (MWac)	770	1,596	2,880	3,007
Winter (MWac)	543	1,726	3,049	3,190

#### **SPS's Accredited Capacity Need**

The 2024 all-source RFP is based on an updated planning forecast, directly incorporating highly probable expected new large commercial and industrial customer loads in the near term.

SPS's accredited capacity need also reflects expected changes in the Southwest Power Pool methodology of accreditation that include Performance Based Accreditation for conventional thermal resources and Effective Load Carrying Capability of wind, solar, and energy storage resources. The values also represent changes in the Southwest Power Pool minimum required planning reserve margin from 15% to seasonal values of 16% in summer months and 36% in winter months.

## **RFP Project Options Overview**

- Option 1: Firm proposals to replace 1,080 MWac to replace SPS's retiring Tolk coal-fired generating units. Tolk Unit 1 (540 MWac), Tolk Unit 2 (540 MWac); expected 12/31/2028 retirement dates.
- Option 2: Firm proposals to replace 521 MWac to replace the following retiring gas generating units:
  - 12/31/2027 expected retirement date:
    - Nichols Unit 2 (106 MWac)
    - Plant X Unit 4 (189 MWac)
  - 12/31/2028 expected retirement date:
    - Nichols Unit 1 (107 MWac)
    - Maddox Unit 1 (119 MWac)
- Option 3: Firm proposals for RFP projects that either provide or reduce SPS's accredited capacity need during or before the capacity need period, or RFP projects that are reasonably expected to lower costs or improve service to SPS's customers. Proposals requiring a new Generator Interconnection Agreement must be in Southwest Power Pool's GI queue with at least Phase 2 studies complete.

### **Process Challenges** Risk Considerations to Economic Development efforts

1. Little flexibility in process to address emergent growth captured in IRP process

2. Statutory resource approval deadlines signal timeline risk to project developers

3. RFP requirement for resources to count towards RPS requirement creates complications when utilities consider renewable resources for emergent economic development resource needs

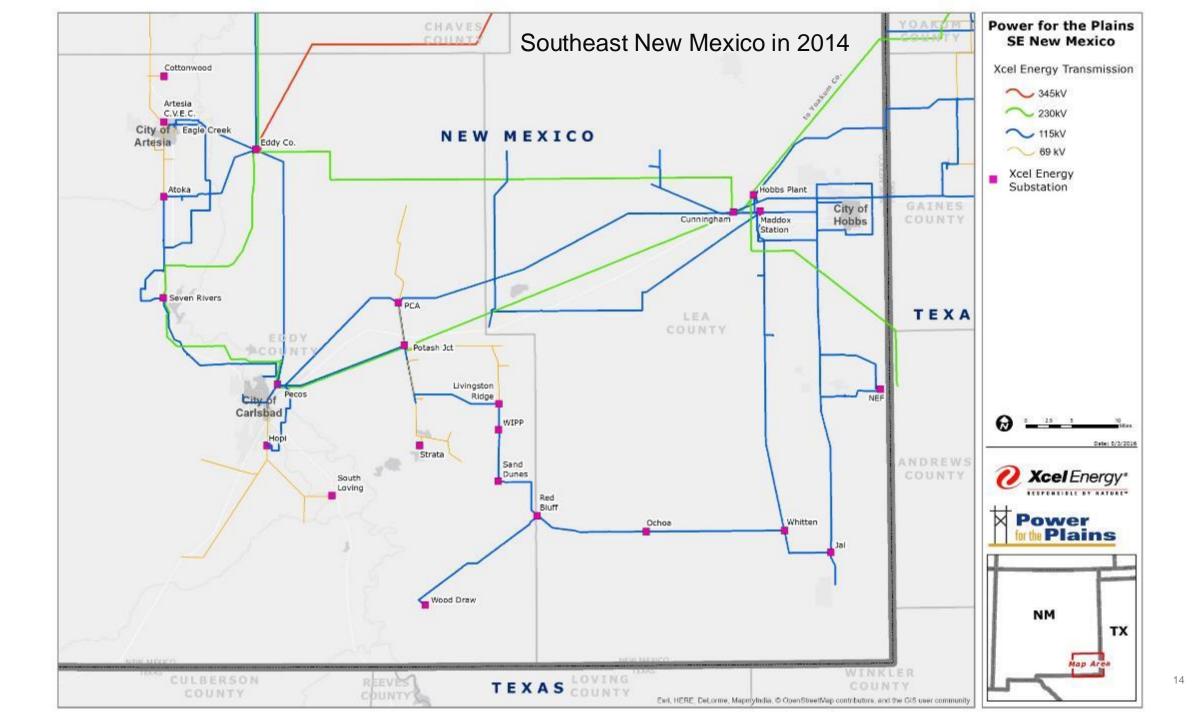
4. Reliability of system and affordability must be prioritized to attract growth to the state.



# **SPS SOUTHERN TRANSMISSION NETWORK**




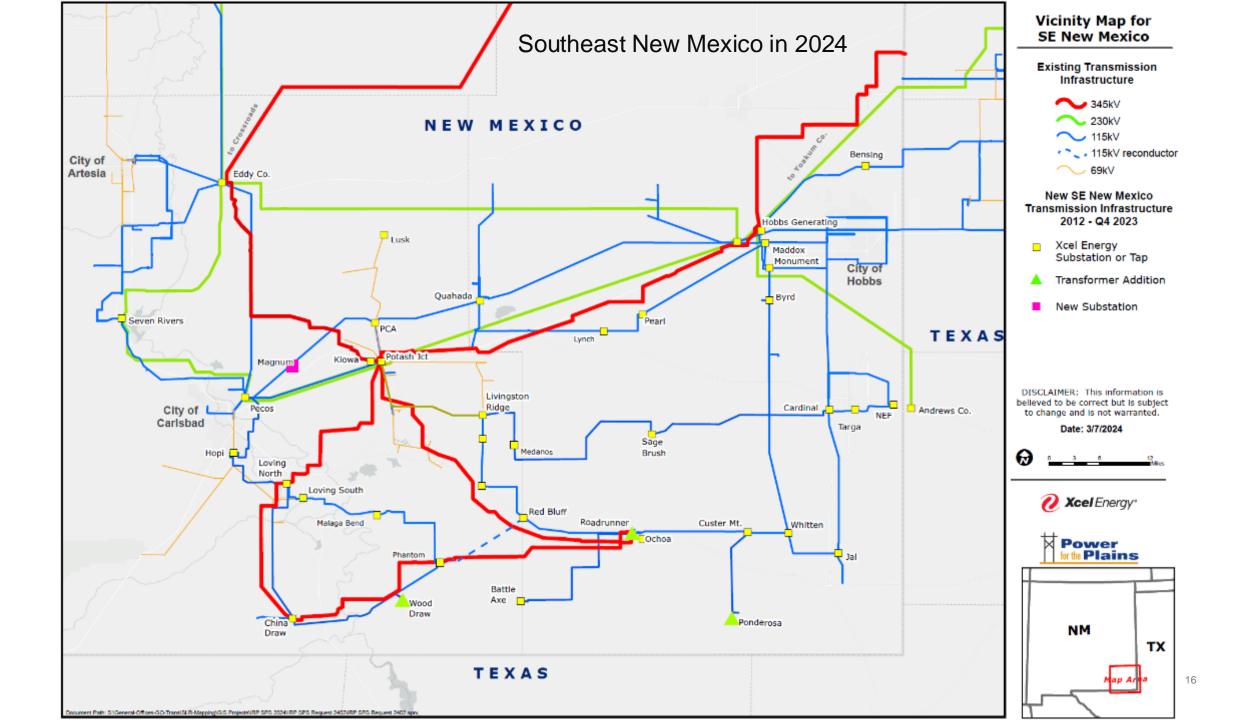
© 2024 Xcel Energy



### **SPS is in a Position to Facilitate the Growth** Southeast New Mexico Oil and Gas Growth

### New Mexico is second largest U.S. producer behind Texas





# **SPS's Current Challenges in Southeast NM**

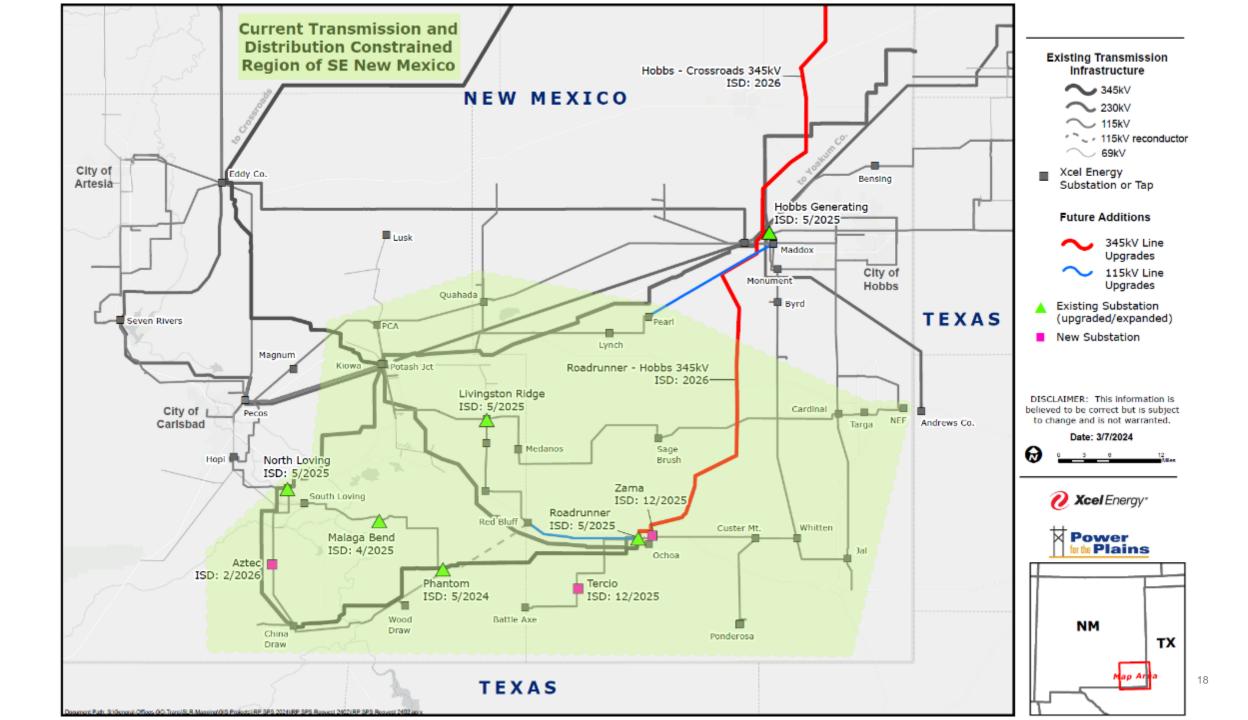
Local Generation and Transmission system capabilities exceeded by the new proposed growth

 All load growth in specific regions is limited due to voltage concerns on the SPS Transmission system

Supply Chain

Was not awarded Competitive Project in 2023 (Crossroads – Hobbs – Roadrunner)

SPP's study methodology



# **Southeast New Mexico Transmission Solutions**

Current Solutions in flight:

- Crossroads Hobbs Roadrunner (345 kV double circuit): ISD May 2026
- Identified SPS capacitor banks and transformers (2025+)

Future Solutions:

- Upcoming Attachment AQ study results
- 2024 Integrated Transmission Planning ("ITP") results
  - 765 kV line identified as major solution to the area

# What is SPS doing to serve load in SE NM?

Pushing SPP to complete studies

Provide load ramps to completed study participants

Prioritize Distribution upgrades/additions required post Transmission constraints

2024 Generation RFP

Advocating changes to SPP's AQ study process

Investigating other solutions

Encouraging Customers to consider membership with the Southwest Power Pool

