

PSCOC Public School Security Status Report

Public School Capital Outlay Oversight Task Force

August 28, 2018

Agenda

- Security Program Objectives and Process
- Schedule
- Program and Process Status Update
- Next Steps

Objectives

Process

Security Workshop Locations:

Artesia April 13
Santa Rosa April 16
Albuquerque April 17
Deming April 19
Gallup April 24
Espanola April 25


- 1. Gather school facility security best practices, locally and nationally
- 2. Understand the relevant, feasible, and economical methods to improve school security in New Mexico
- 3. Facilitate partnerships and new processes between school districts, State agencies, and law enforcement to improve school security
- 4. Ensure that state funds are directed to effective security projects

PSFA surveyed and toured school districts around New Mexico, talking with district staff to understand several key security issues:

- What are the security concerns for districts around the state?
 - Remote, rural districts?
 - Urban districts?
- What are districts doing to address their security concerns?
- What additional security measures are relevant and feasible for schools in NM?

Threats in NM

Summary of Survey Responses from School Districts at Statewide Security Workshops Survey Question: When thinking about your district and/or school, rank the following threats from 1 to 5, with 5 being most concerning.



Barriers to Improving School Security

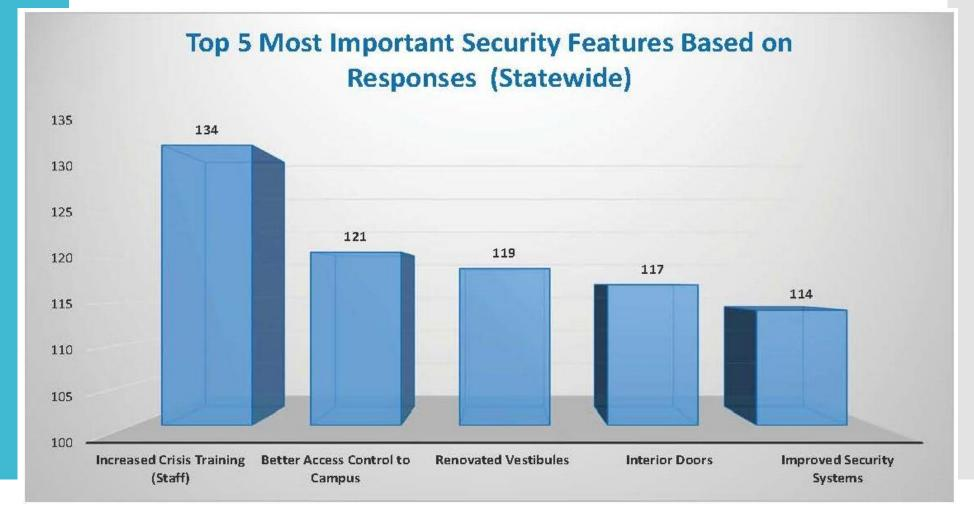
Summary of Survey Responses from School Districts at Statewide Security Workshops Survey Question: What are the Most Significant Barriers to Improving School Security at your District or School? Please rank your top three (3) barriers with 1 being the most significant barrier.

Barriers	1 st	2 nd	3 rd	TOTAL
Funding	116	20	34	170
Lack of Training	20	33	29	82
Building Design	17	34	26	77
Lack of Equipment/Systems	14	33	39	86
Communications	15	25	21	61
School Layout/Location	23	31	28	82
Maintenance	1	6	6	13
Other	5	4	4	13

Top three barriers per rank highlighted in the colored cells above while the total column shows the number of responses each item received

Security
Features
Prioritized by
NM School
Districts

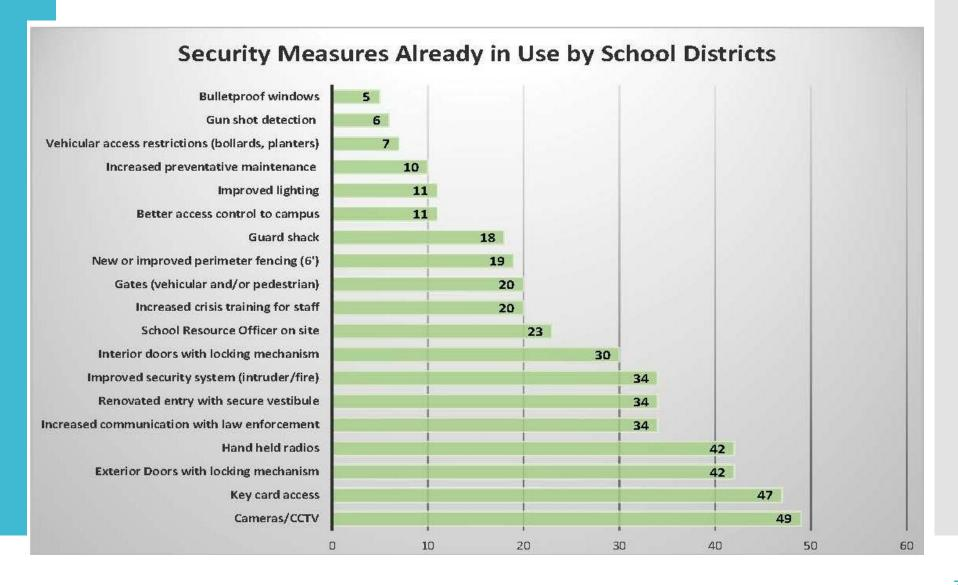
Summary of Survey Responses from School Districts at Statewide Security Workshops Survey Question: If you had the resources to implement new security measures at your school, how important would the following be with 1 being the least important and 5 being the most.



Survey Question: What security measures are already in use at your school(s)?

Security Features Already in Use at NM Schools

Summary of Survey Responses from School Districts at Statewide Security Workshops



Deliverables

- Security Guidelines Document (completed)
 - Available for download on PSFA website
 - Will be associated by reference to the Adequacy Standards
 - A living, non-prescriptive reference document for use by schools
- New Project Processes and Relationships (in-process)
 - Resources and links to other agencies on the PSFA website
 - PSFA invited a variety of security experts to each workshop, including:
 - Public Education Department
 - State Police
 - State Fire Marshal
 - Department of Homeland Security
 - Local First Responders
 - Insurance Risk Providers
 - Cooperative Educational Services
- Update of the Statewide Adequacy Standards (in-process)
- School Security Funding Program (in-process)

Fundable Projects and Systems

27 Project Types Eligible for State Funding Participation

Site

Site Fencing
Manual Gates (vehicle, pedestrian)
Vehicle Bollards
Site Access Control Building
Site Lighting (exits to parking areas)
Site Lighting (staff parking areas)
On-site Radio Infrastructure
Automatic Vehicle Gates *

Building Exterior

Exterior Doors
Exterior Door Hardware
Lock Boxes, Rapid Entry System
Secure Vestibule
Exterior Windows
Window Tinting, Decals
Impact Resistant Glazing
Bulletproof Glazing *

Building Interior

Emergency Notification System
Interior Doors
Interior Door Hardware
Window Shades (manual)
Office Space for Counselor (64 NSF)
Office Space for SRO (64 NSF)
Security Cameras *
Central Camera Monitor
Hand Held Radios *
Gunshot Detection System *
Visitor ID Scanner *

^{*} Items subject to funding participation limits

Funding Program Schedule

Sent to Schools

September June July August October Final Application / Assessment Period Projects Site Visits Scoring **Applications** October 11: **July 27:** June 1: Application for Funding Deadline to Submit an Funding Awarded

Application for Funding

2018

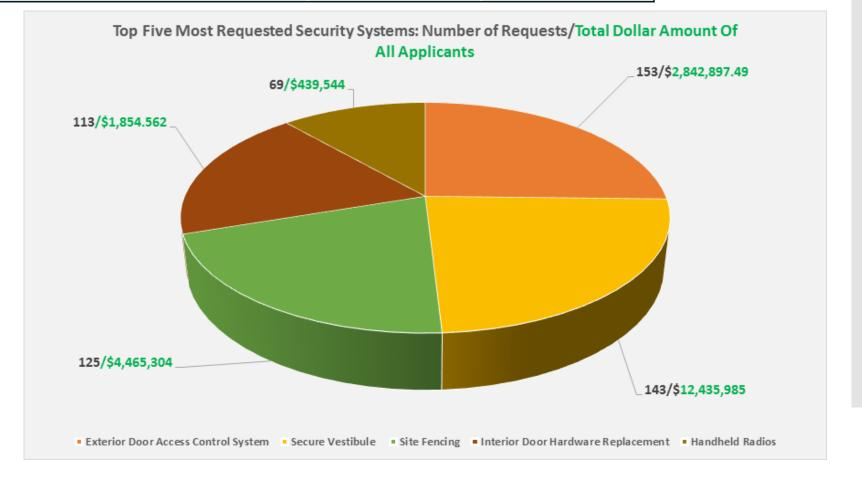
Security Program Applicant Schools

Summary of Applications

- 47 districts applied
 - Applicant campuses from every region of the state
- 288 school campuses
 - 72 applicant campuses from Albuquerque Public Schools
- \$165,000 per campus average total project cost

Security Program Most Applied for Project Types

Most Applied for Systems	Number	Amount
Exterior Door Access Control System	153	\$ 2,842,897
Secure Vestibule	143	\$ 12,435,985
Site Fencing	125	\$ 4,465,304
Interior Door Hardware Replacement	113	\$ 1,854,562
Handheld Radios	69	\$ 439,544



Security Program Application Trends

- Most frequently applied for project types follow suggested best practices
- Implement simple, physical controls and barriers before investing in sophisticated technology
- Effective sequencing, implementation of layers
 - Site security and control
 - 2. Building exterior barriers and control
 - 3. Building interior barriers and control

Security Scoring Methodology

Applicant campuses are assessed and scored based on observable existing conditions in **3 general categories** identified by industry standard best practices as key to school security:

- Site Access Control
 - Fencing, vehicle access, pedestrian access
- 2. Building Exterior
 - Exterior doors, secure entry vestibule / protocol, exterior windows
- 3. Building Interior
 - Interior doors, interior windows, intercom, security personnel

Existing campuses are scored on a range from **o to 185** points

- Campuses with higher scores are less secure
- Campuses with a higher scores have fewer physical security measures and systems
 - Example: A school that does not have fencing or lockable exterior doors or lockable interior doors is less secure than a school that does have these features

Security Scoring Status

- July 30 August 31: 16 PSFA staff members assessing 288 applicant campuses
 - All site visits will be complete by the end of August
 - Site visits are being completed by PSFA staff without overtime, but there will be pressure on the agency's annual travel and fuel budgets
- Security scoring training and quality assurance
 - July 30: On site, group training at 2 applicant campuses
 - July 30 August 3: APS site visits completed, scoring results compared and vetted
 - August 14: Agency training, lessons learned, scoring comparison
- Assessment scoring range: 40 150 points (approx.)



Next Steps

- PSFA staff review of
 - Third party security assessments submitted by applicants
 - Cost estimates in the applications
 - Anticipated (typical) project cost vs application cost
 - Reasonable unit cost range for project types
 - Project scope and feasibility
- Final scoring, recommendations to PSCOC
- Awards scheduled for October 11, 2018