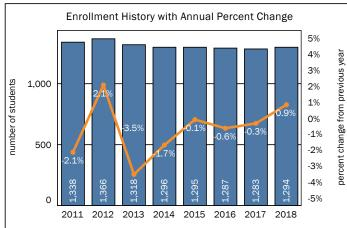


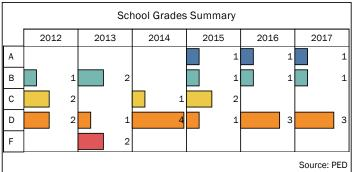
Legislative Education Study Committee School District Fact Sheet Hatch Valley Public Schools Prepared by Tim Bedeaux

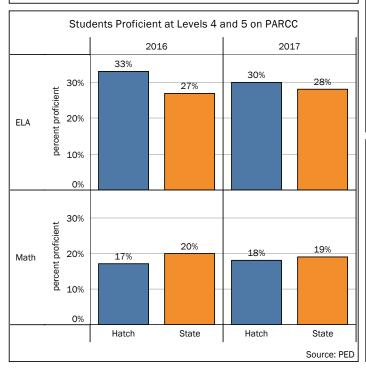


Larry Marshall Business Manager 575-267-8207 Imarshall@hatchschools.net



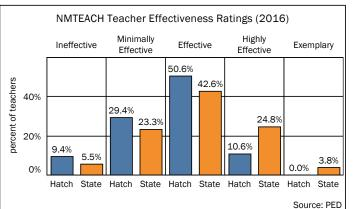
Source: PED

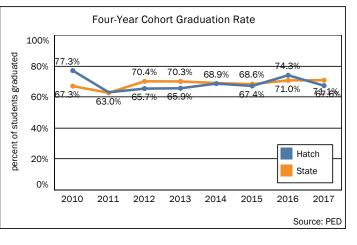




-	Hat	tch			
			State		
	Students	Percent	Students	Percent	
African Amer.	1	0.0%	7,504	2.3%	
Asian	0	0.0%	4,413	1.3%	
Caucasian	58	0.2%	81,191	24.3%	
Hispanic	1,207	4.9%	204,239	61.2%	
Multi Race	0	0.0%	16	0.0%	
Native Amer.	2	0.0%	35,472	10.6%	
Pacific	1	0.0%	628	0.2%	
EL	507	2.1%	45,399	13.6%	
FRL	1,265	5.1%	244,186	73.2%	
Gifted	10	0.0%	16,273	4.9%	
Homeless	58	0.2%	7,786	2.3%	
Migrant	0	0.0%	1,535	0.5%	
Special Educ.	128	0.5%	50,963	15.3%	
Title I	1,268	5.1%	247,788	74.3%	

Source: PED





		2017				2018			
		Hatch		State		Hatch		State	
		Expenditures	Percent of Total	Expenditures	Percent of Total	Budget	Percent of Total	Budget	Percent of Tota
Instruction	Total	\$5,083,644	55.3%	\$1,602,866,550	61.5%	\$5,370,107	54.8%	\$1,664,566,081	60.1
Support Services	Students	\$957,650	10.4%	\$255,482,353	9.8%	\$993,074	10.1%	\$268,793,903	9.7
	Instruction	\$309,224	3.4%	\$66,673,736	2.6%	\$404,675	4.1%	\$70,038,417	2.5
	General Admin.	\$264,232	2.9%	\$55,737,026	2.1%	\$282,974	2.9%	\$68,253,631	2.5
	School Admin.	\$675,616	7.3%	\$174,228,729	6.7%	\$593,990	6.1%	\$163,362,105	5.9
	Central Services	\$303,007	3.3%	\$92,623,785	3.6%	\$357,426	3.7%	\$100,085,411	3.6
	Maint. and Oper.	\$1,602,251	17.4%	\$339,903,520	13.0%	\$1,784,548	18.2%	\$364,111,833	13.2
	Student Transp.			\$10,948,283	0.4%			\$7,560,304	0.3
	Other	\$0	0.0%	\$1,551,113	0.1%	\$5,167	0.1%	\$41,728,122	1.5
	Total	\$4,111,979	44.7%	\$997,148,545	38.2%	\$4,421,854	45.2%	\$1,083,933,726	39.2
Non-Instructional Services	Food Service			\$2,411,215	0.1%			\$2,852,857	0.:
	Community Svc.			\$1,046,353	0.0%			\$1,057,857	0.0
	Total			\$3,457,568	0.1%			\$3,910,714	0.:
Capital Outlay	Total			\$4,423,880	0.2%			\$15,456,215	0.6
Grand Total		\$9,195,624	100.0%	\$2,607,896,543	100.0%	\$9,791,961	100.0%	\$2,767,866,736	100.0

Source: OBMS

