## **NN CAP Entity Members**

Grant County – Gabe Ramos, County Commissioner

Luna County – John Sweetser, County Commissioner

Hidalgo County – Darr Shannon, County Commissioner

Catron County – Bucky Allred, County Commissioner

City of Deming – Aaron Sera, City Manager

City of Lordsburg – Frank Madrid, Director of Environmental

Village of Santa Clara – Richard Bausch, Mayor

Upper Gila Irrigation Association – Robert Agnew

Fort West Irrigation Association – Wendel Hann

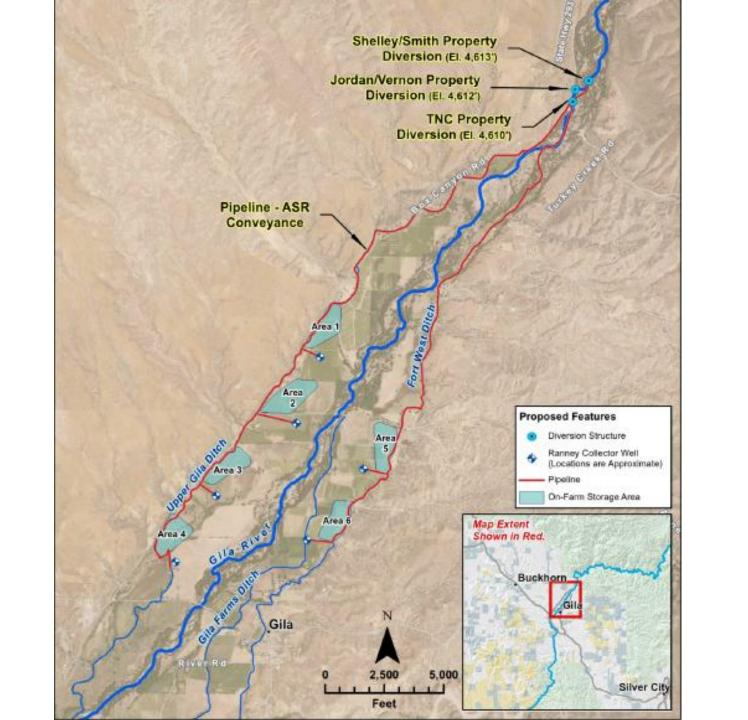
Gila Farms Irrigation Association – Esker Mayberry

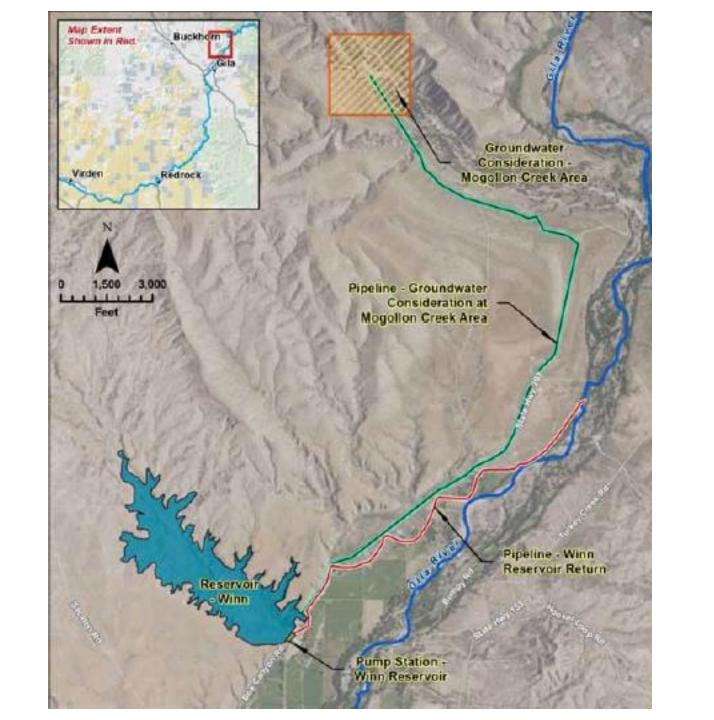
Gila Hotsprings Irrigation Association – Allen Cambell

Hidalgo Soil and Water Conservation District – Vance Lee

San Francisco Soil and Water Conservation District – Howard Hutchison

Grant Soil and Water Conservation District – Ty Bays





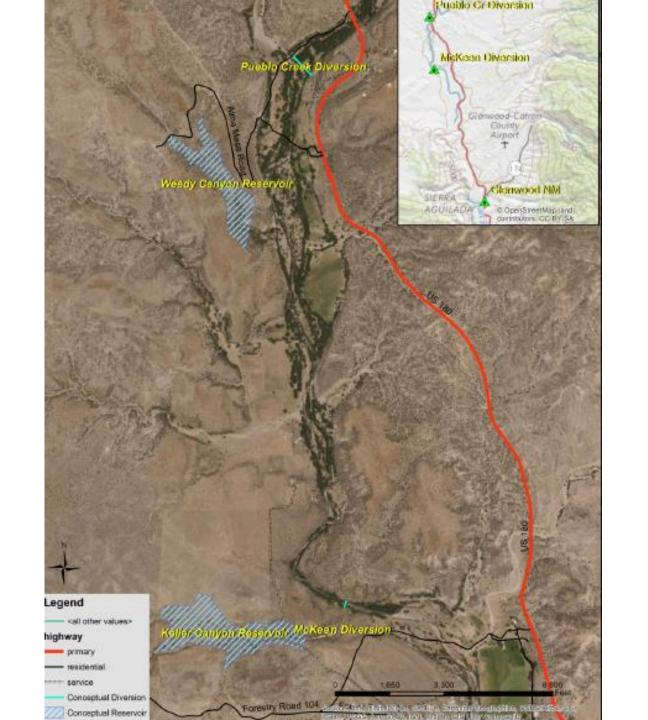





Figure 14 Engineered Riffle Diversion Kremmling, CO




## C. Cross-Vane Weir



Rock cross-vane weir

**Grouted boulder weir** 





## Economic Study of Agriculture in Southwest New Mexico from the 2004 Arizona Water Settlements Act (AWSA) Water and Funding

Prepared by:

Frank A. Ward, PhD

Professor

Terry L. Crawford, PhD Professor and Head

Bailey Schurr Graduate Research Assistant

Department of Agricultural Economics and Agricultural Business New Mexico State University Las Cruces, NM

Prepared for:

New Mexico Interstate Stream Commission (NMISC)

December 29, 2014

Table 11: Discounted Net Present Value of Net Farm Income by County and AWSA Policy, Grant, Hidalgo, and Luna County, New Mexico, 2013-2050 (\$US)				
		Without AWSA Water & Storage	With AWSA Water & Storage	With AWSA Water & Storage
		With Current Ag Development Constraints	With Current Ag Development Constraints	Without Current Ag Development Constraints
County	Area	Scenario 1 (Base)	Scenario 2 (Alternative 1)	Scenario 3 (Alternative 2)
Grant County	Cliff-Gila Area	19,491,996	33,741,781	196,172,748
Hidalgo County	Virden Area	76,757,121	109,773,728	257,409,140
Luna County	Deming Area	1,834,717,140	1,960,577,105	2,059,231,369
Total		1,930,966,256	2,104,092,614	2,512,813,256
Economic Gain Compared to Base		-	173,126,358	581,847,000