NORTH DAKOTA LEGISLATIVE COUNCIL



North Dakota Legislative Council 600 East Boulevard Avenue Bismarck, ND 58505-0360

> 701.328.2916 Icouncil@nd.gov www.legis.nd.gov

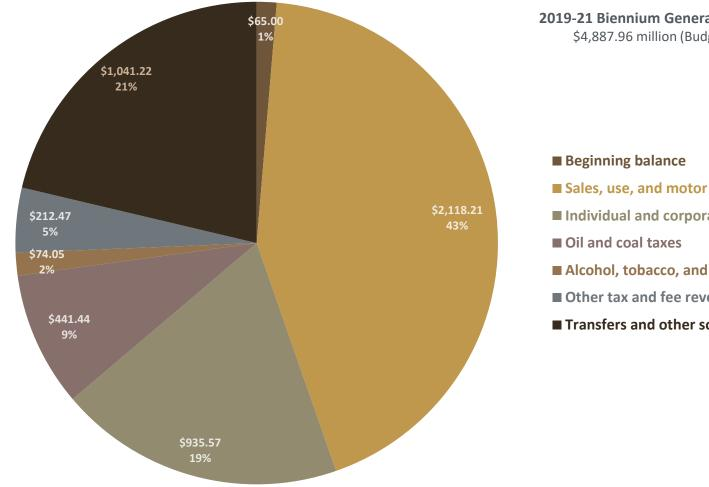


PRESENTATION TO NEW MEXICO LEGISLATIVE FINANCE COMMITTEE AND **REVENUE STABILIZATION AND TAX POLICY COMMITTEE**

North Dakota's Oil Experience

- Roller coaster ride
- Oil projections Never right, sometimes not even close
- Don't always count on the "experts"
- Try to plan for the expected unexpected

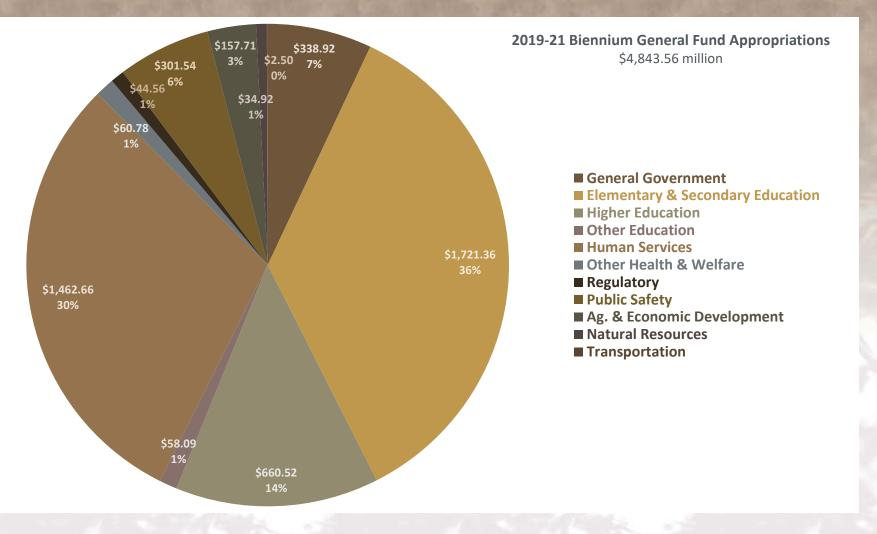
2019-21 General Fund Revenues



2019-21 Biennium General Fund Revenues \$4,887.96 million (Budget Estimate)

- Sales, use, and motor vehicle taxes
- Individual and corporate income taxes
- Alcohol, tobacco, and gaming taxes
- Other tax and fee revenues
- Transfers and other sources

2019-21 General Fund Appropriations



Oil Taxes

- 5% oil and gas gross production tax
- 5% oil extraction tax
- Royalty income Individual income tax

1980's Lesson

- Early to mid 80's boom
- Legislative Assembly budgeted for its oil revenue in the general fund
- 1986 bust
- Major budget reductions Negatively affected state funding to schools
- Unfinished housing developments
- Major drought in late 80's affected agriculture
- Budget didn't recover until mid 90's

1990's Plan

- Limited general fund reliance on oil revenues
- Established a "permanent" oil tax trust fund in statute
- Created a statutory budget stabilization fund
- Created a separate constitutional stabilization fund for K-12 funding

Early 2000's – Oil Begins to Return

- Oil not a big factor in budget
- Relatively small amounts being generated
- Prices began increasing, production increases were delayed
- Found out "permanent" oil tax trust fund was not permanent – Turned into "General fund II"

2008 – Boom

- Just as rest of the country was entering the Great Recession, ND was booming:
 - Oil price and production increasing
 - Population growth
 - High-paying jobs and lots of them
 - Vehicle sales
 - Construction projects
 - Gasoline and diesel fuel sales
 - State revenues skyrocketing

Growing Gains and Pains

- In boom years, pressure on legislature to:
 - Reduce property taxes
 - Reduce individual and corporate income taxes
 - Increase spending on:
 - Infrastructure improvements for political subdivisions housing, water, sewer, roads, bridges, airports
 - Road repairs and improvements Safety concerns
 - More students required more schools and more teachers
 - Public safety
 - Human services
 - FMAP

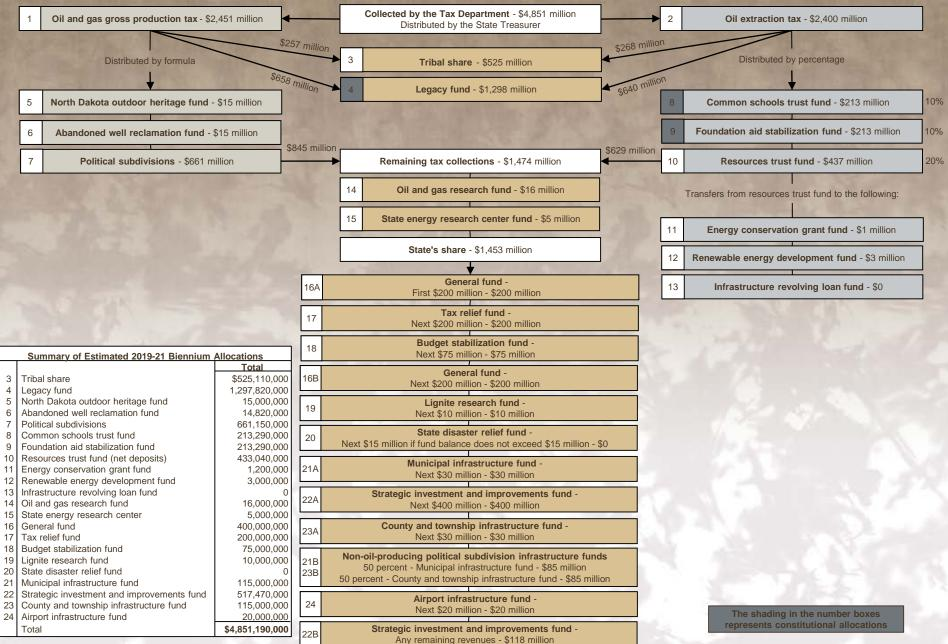
Updated Plan in 2000's

- Identify ongoing vs one-time spending
- Legacy Fund Constitutional "permanent" fund established in 2011
- Oil "buckets" Tax relief fund and strategic investment fund – 2011
- Don't spend the money until we have the money

Strategic Investment and Improvements Fund

• Fund is to be used for one-time expenditures to improve state infrastructure and for initiatives to improve the efficiency and effectiveness of state government. Money in the fund may be appropriated, but only to the extent that the moneys are estimated to be available at the beginning of the biennium in which the appropriations are authorized. (NDCC Section 15-08.1-08)

2019-21 Biennium Oil and Gas Tax Revenue Allocation Flowchart



2015-17 Bust

- Oil revenues dropped by over 50%
- General fund revenues declined 30%
- Governor called special session due to revenue shortfall and Legislative Assembly:
 - Used all available funding in stabilization funds and others
 - Reduced budgets by about 7%
- 2017 Session:
 - Another 7% budget reduction
 - Accessed other available funds
 - Legacy fund earnings available
- Working our way back in 2019

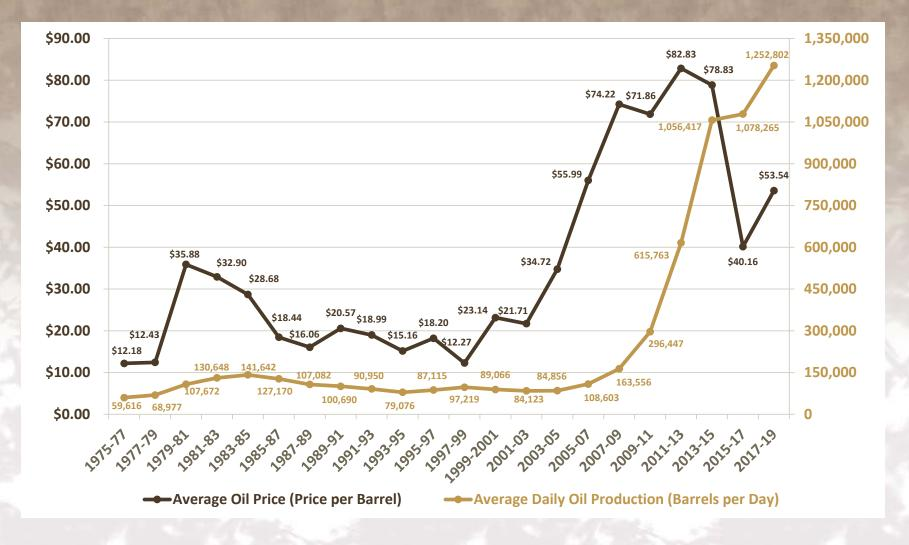
Lessons from this Bust

- With revenue growth Pressure for new spending and also tax relief
- Individual and corporate income tax rate reductions Decreased ongoing revenue
- Increased ongoing spending beyond traditional long-term ongoing revenue growth rate
- Underestimated impact of oil on sales tax revenues
- Ongoing revenues are still not sufficient to meet ongoing spending

Positives of the Budgeting Plan

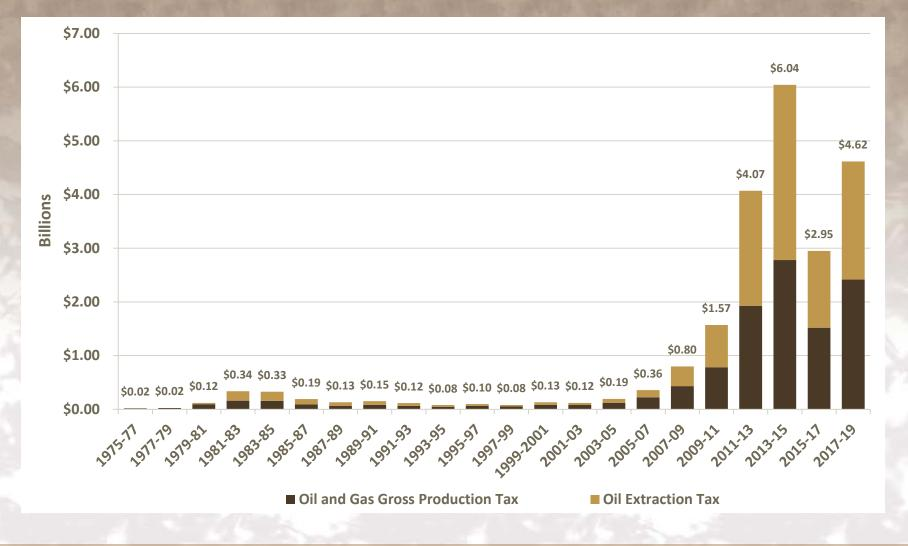
- Budget stabilization and K-12 stabilization fund – Cap now set at 15%
- Limiting ongoing general fund reliance on oil
- "Bucket" system for oil revenues
- Not spending the revenue until it is collected -Tax relief fund and strategic investment fund
- Legacy fund Constitutionally protected -Earnings to general fund

Oil Price and Production



17

Oil and Gas Tax Collections



Oil Tax Revenue to General Fund

Biennium	General Fund (GF) Share	Percentage of GF Budget
1977-79	\$15,000,000	2%
1979-81	\$24,000,000	3%
1981-83	\$229,000,000	22%
1983-85	\$239,000,000	23%
1985-87	\$232,000,000	22%
1987-89	\$100,000,000	10%
1989-91	\$82,000,000	7%
1991-93	\$106,000,000	9%
1993-95	\$73,000,000	6%
1995-97	\$35,000,000	3%
1997-99	\$59,000,000	4%

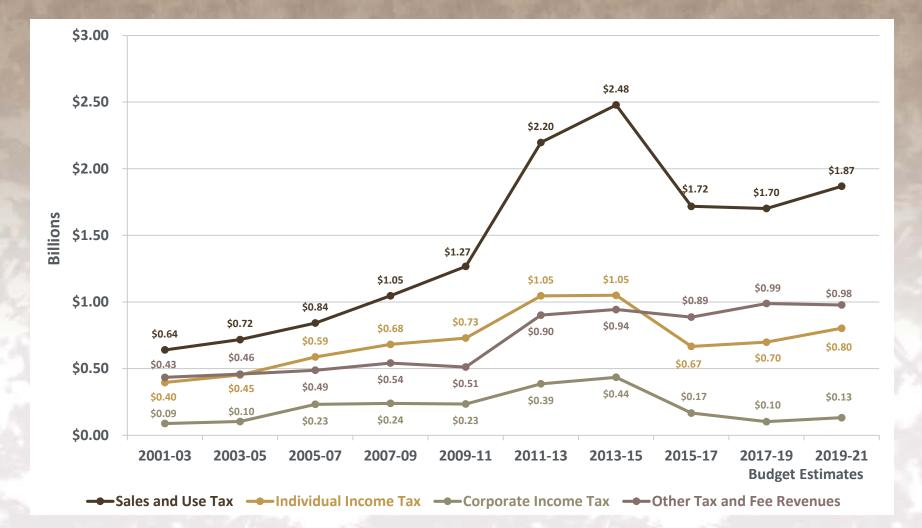
Oil Tax Revenue to General Fund

Biennium	General Fund (GF) Share	Percentage of GF Budget
1999-2001	\$37,000,000	2%
2001-03	\$62,000,000	4%
2003-05	\$71,000,000	4%
2005-07	\$71,000,000	4%
2007-09	\$71,000,000	3%
2009-11	\$71,000,000	3%
2011-13	\$300,000,000	9%
2013-15	\$300,000,000	5%
2015-17	\$300,000,000	5%
2017-19	\$400,000,000	9%
2019-21	\$400,000,000	8%

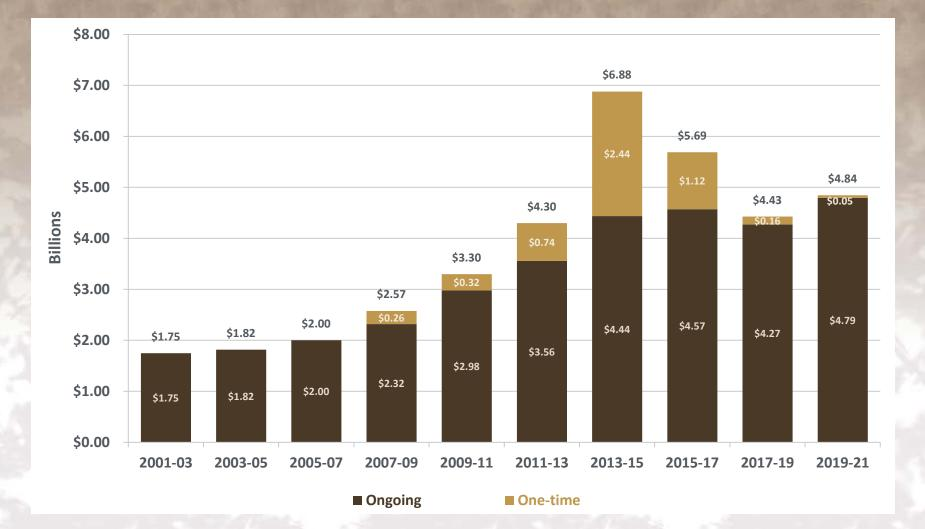
General Fund Revenues



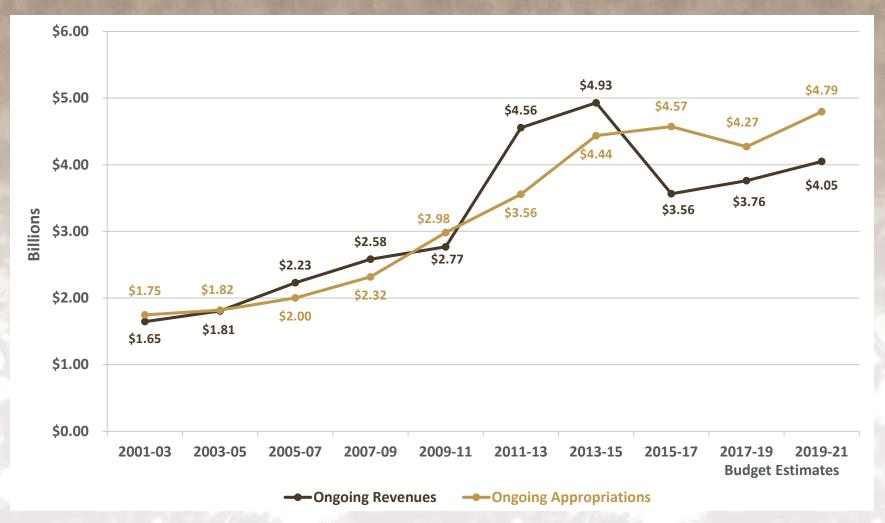
Major Tax and Fee Revenues



General Fund Appropriations



Ongoing General Fund Revenues and Appropriations



NORTH DAKOTA LEGISLATIVE COUNCIL



North Dakota Legislative Council 600 East Boulevard Avenue Bismarck, ND 58505-0360

> 701.328.2916 lcouncil@nd.gov www.legis.nd.gov



Thank you.