
## New Mexico State Treasurer's Office

Presentation to Investments and Pensions Oversight Committee October 19, 2021





#### STO Investment Team Members

- Tim Eichenberg, State Treasurer
- Sam Collins, Deputy State Treasurer
- Vikki Hanges, Chief Investment Officer
- Anna Murphy, Senior Portfolio Manager

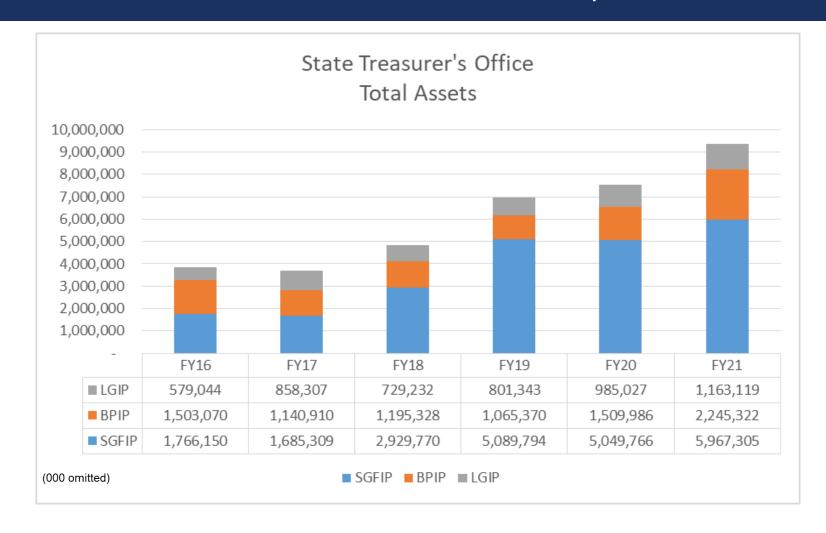
# THE STATE OF THE S

#### What STO Does

- Active Investment Management
  - Over \$9.0 billion in total assets managed
    - General Fund Investment Pool
    - NM Local Government Investment Pool (LGIP)
    - Bond Proceeds Investment Pools (BPIPs)
    - Severance Tax Bonding Fund (STBF)
    - Repurchase Pool
- Paying Agent for Outstanding Bond Issues
- Collateral Manager



#### STO's Investment Pools Total Over \$9 Billion





#### STO's Investment Objectives

- Safety, Safety, Safety
- Liquidity
- Yield

Investments are primarily high-quality, short-duration, U.S. Government and Agency bonds that minimize credit and interest rate risk





#### Conservative vs. NM Statutes

- Maximum maturity of five years
  - US Treasuries
  - US Government Agencies
  - Corporate bonds rated AA or better

Allowable Investments

- Maximum maturity of three years
  - Corporate bonds rated A or better
  - Municipal bonds rated A or better
- Cash Equivalents
  - Repurchase agreements with approved counterparties
  - NM collateralized bank deposits
  - Commercial paper rated at least A1/P1 or F1
  - Municipal variable rate demand notes rated A or better



### Investment Management Oversight

- State Treasurer's Investment Committee (STIC)
- NM Board of Finance Monthly Reporting
- Retain RIA—Government Portfolio Advisors (GPA)
- LGIP rated by S&P
- Credit Committee
  - Approved List of Issuers and Counterparties
- Broker/Dealer approval process

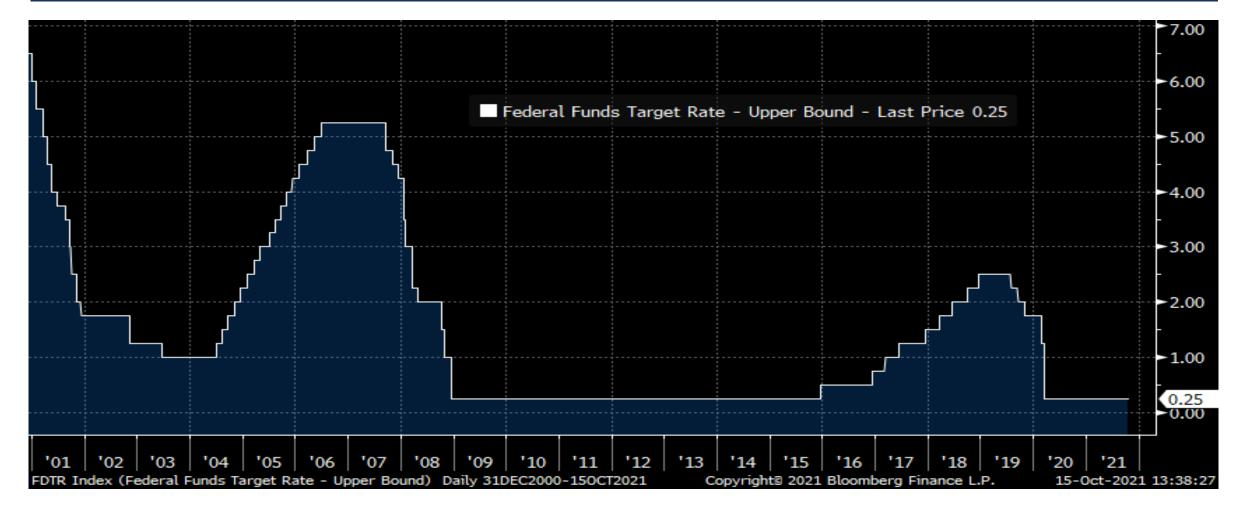


#### Market Overview

- Current Fed Funds rate 0.00% 0.25%
  - Possible rate increase in mid- to late-2022?
  - Fed will taper asset purchases prior to raising rates—Nov/Dec 2021
- Fed inflation target is 2% average over time
  - Core PCE Deflator, Fed's preferred measurement, is 3.6%
  - Fed views recent higher inflation as "transitory"
- Unemployment rate is currently 4.8%, lower than the April 2020 high of 14.8%
- GDP growing at a 6.7% annualized rate

## Federal Funds Target Rate Where Do We Go From Here?





#### Higher Interest Rates = Lower Bond Prices

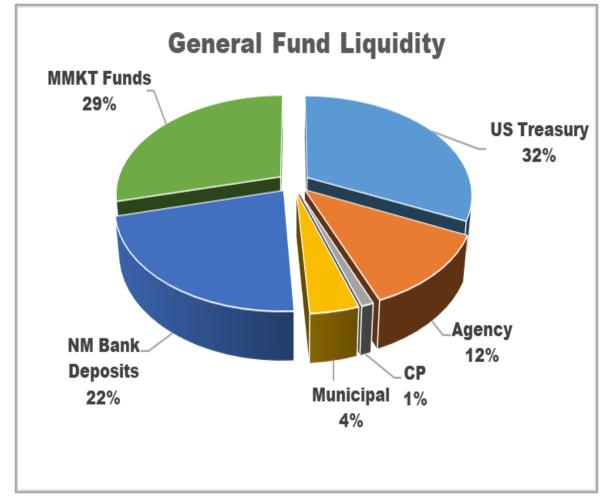
Federal Funds Target Rate vs. US Treasury Two- and Five-Year Yields

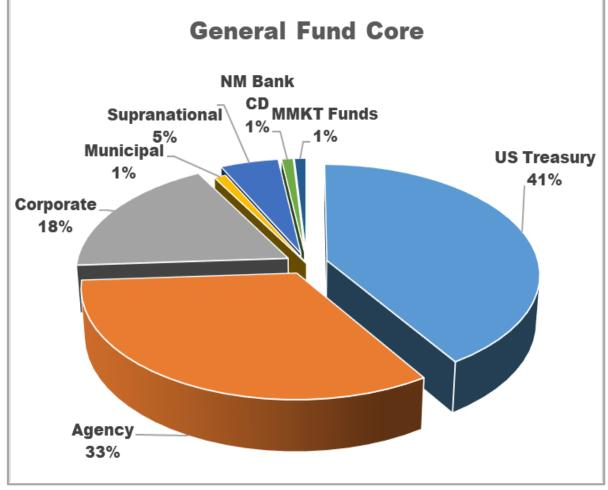




#### General Fund Portfolio Sectors







#### STO Portfolio Characteristics

For Period Ended June 30, 2021



Fund		Effectiv		
	Purchase Yield	Portfolio	Benchmark	Percentage
General Fund Liquidity	0.09%	0.04 Years		
General Fund CORE	1.42%	1.98 Years	2.13 Years	93%
Bond Proceeds—Tax-Exempt	0.21%	0.74 Years	0.97 Years	76%
Bond Proceeds—Taxable	0.57%	1.14 Years	1.40 Years	81%
Local Government Investment Pool	0.12%	0.13 Years		
Severance Tax Bonding Fund	0.14%	0.10 Years		

Effective Duration. Portfolio durations are calculated as of a moment in time, specifically at month end. Source: JP Morgan.

Portfolio Purchase Yields are calculated at a moment in time, specifically at month end, reflecting the weighted average yield of all portfolio holdings at purchase.

#### STO Fund Performance

#### Period Ended 6/30/21



	l Mo	3 Mo	YTD	IY	2Y	3 <b>Y</b>	5Y
General Fund							
Liquidity	0.01%	0.03%	0.07%	0.19%	0.87%	1.34%	1.15%
ICE I-Month US Treasury Bill Index	0.00%	0.00%	0.02%	0.07%	0.77%	1.23%	1.06%
Core	-0.14%	0.10%	-0.20%	0.13%	2.30%	2.92%	1.77%
ICE 0 to 5 Year US Treasury Index	-0.17%	0.09%	-0.31%	-0.18%	2.18%	2.91%	1.67%
Bond Proceeds Pools							
Tax Exempt	-0.05%	0.01%	0.02%	0.19%	1.30%	1.90%	1.36%
ICE 0 to 2 Year US Treasury Index	-0.04%	0.01%	0.05%	0.17%	1.51%	2.18%	1.42%
Taxable	-0.07%	0.05%	-0.04%	0.21%	1.71%	2.20%	1.59%
ICE 0 to 3 Year US Treasury Index	-0.11%	-0.02%	-0.03%	0.10%	1.78%	2.36%	1.52%
Local Gov't Investment Pool							
LGIP	0.01%	0.02%	0.06%	0.16%	0.86%	1.34%	1.18%
S&P LGIP Gross of Fees	0.01%	0.02%	0.05%	0.15%	0.88%	1.36%	1.20%
Severance Tax Bonding Fund							
STBF	0.01%	0.02%	0.06%	0.16%	0.90%	1.43%	1.26%
S&P LGIP Gross of Fees	0.01%	0.02%	0.05%	0.15%	0.88%	1.36%	1.20%



#### **Contact Information**

Tim Eichenberg, State Treasurer

2055 South Pacheco Street, Suites 100 & 200

Santa Fe, NM 87505

505.955.1120