

New Mexico Legislating for Results

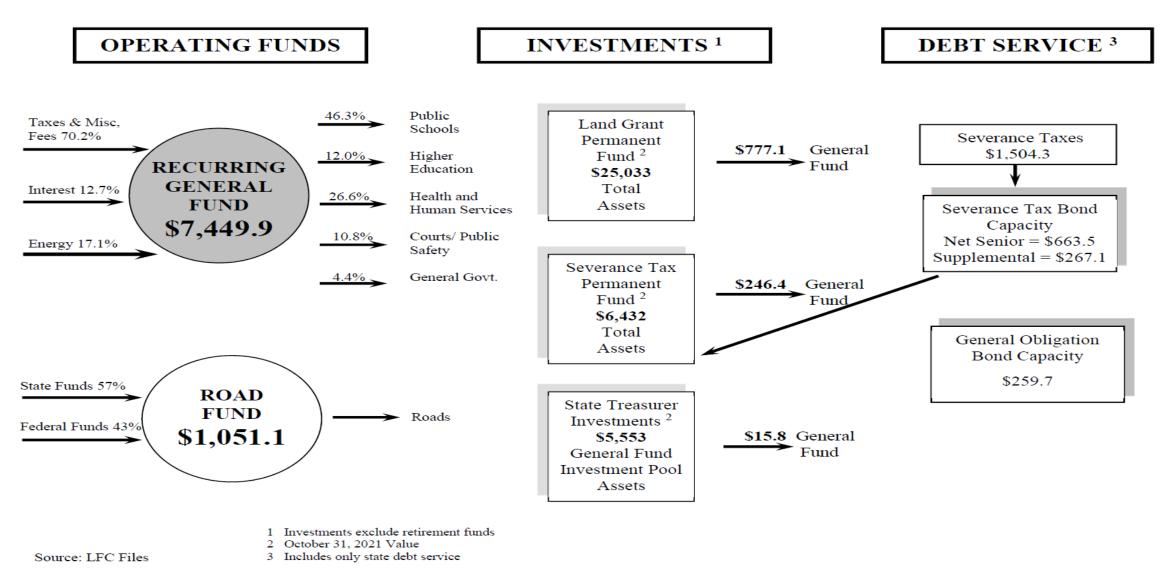
Charles Sallee, Deputy Director for Budget July 13, 2022 **Presentation Overview**

- Budget Process Overview
- Legislating for Results Framework
- Example of the Framework
- New Tools for the Framework
 - LegisSTAT
 - Results Focused Government Ratings



OVERVIEW OF NEW MEXICO FINANCES: FY22 OPERATING BUDGET

(in millions of dollars)



Budget Process

Fiscal Year: July 1-June 30

July/August: LFC reviews and approves budget guidelines. DFA sends out budget preparation directions to agencies.

August: Consensus Revenue Estimate Group general fund revenue estimates released.

September 1: Agencies submit appropriations requests to LFC and DFA. Requests for public school support and institutions of higher education due in November/December.

September-December: LFC fiscal staff analyze requests and make staff recommendations to the Committee, which holds public hearings on all requests.

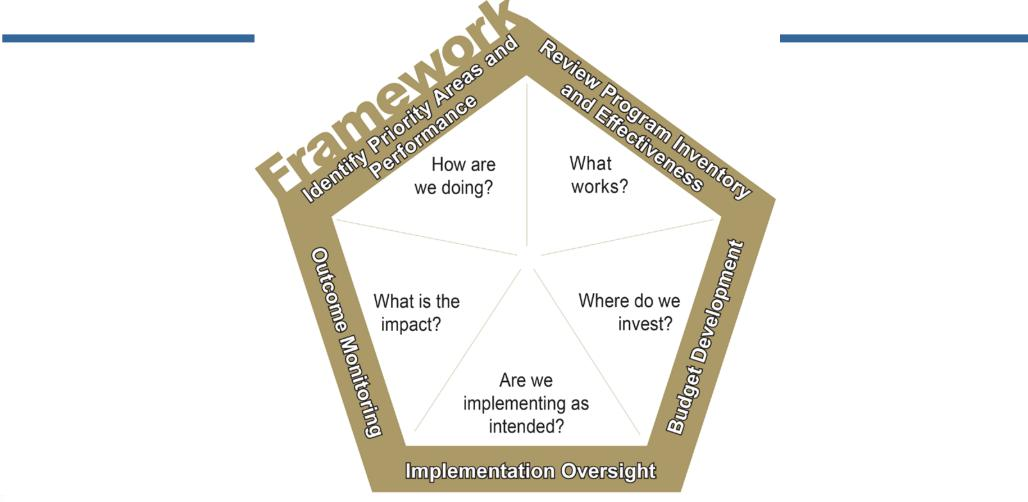
January: Statute requires the Governor to submit appropriation recommendations, including capital outlay, to LFC and full Legislature. LFC finalizes recommendation in December and releases it usually the day after the Governor.

Budget Process, cont.

January-Feb/March/April:

- Legislative "Feed bill" usually passed during first days of the session to fund the operations of the Legislature, its agencies and session expenses.
- House Appropriations and Finance Committee (HAFC) typically creates the General Appropriation Act first; both HAFC/SFC review LFC and Governor recommendations.
- After House passage Senate Finance Committee typically holds public hearings and develops an amendment containing the SFC substantive changes and move the bill for passage by the full Senate.
- Senate changes are either accepted by the House or go to a public conference committee to reconcile differences.
- Both chambers adopt the final GAA and send it to the Governor.
- The Governor may sign the bill, veto it entirely, or exercise a partial veto, also called "line item veto"
- Partial veto is the power to destroy, not to alter or expand, based on past judicial rulings.
- The bill becomes effective upon approval by the Governor.

Legislating for Results Framework





Legislating for Results Tools

- LFC Integrates a mix of....
- Research
- Cost-Benefit Analysis
- Policy Analysis
- Budget Analysis
- Performance Monitoring (Report Cards)
- Performance, Policy and Budget public LFC hearings &
- Program Evaluation

Into the policy and budget process, in addition to traditional approaches



Key Resource for Legislators

- Budget Documents (Vol 1 Policy Analysis, Vol II Budget Recommendations, Vol III Supplemental Data)
- Revenue Estimates
- General Fund Financial Summary
- Agency Report Cards
- Program Evaluation Reports
- Staff Briefs
- High Level Budget Summaries
- Finance Facts one page summaries on key topics

Legislating for Results Example – Child Protective Services

CO VE CE

TEE

PERFORMANCE REPORT CARD

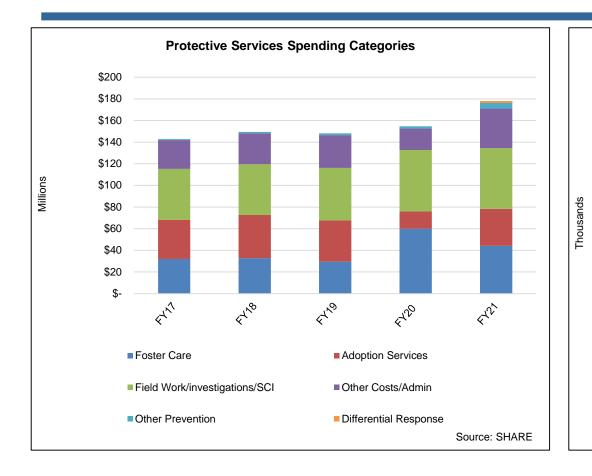
Children, Youth and Families Department

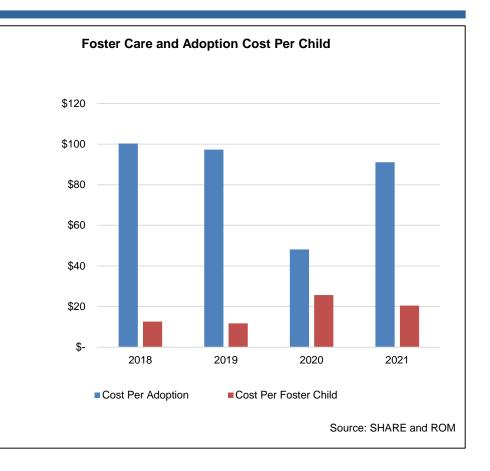
Third Quarter, Fiscal Year 2022

Budget: \$179,905.2 FTE: 1,081	FY20 Actual	FY21 Actual	FY22 Target	FY22 Q1	FY22 Q2	FY22 Q3	Rating
Children in foster care who have at least one monthly visit with their caseworker	96%	98%	50%	97%	97%	96%	G
Children in foster care for more than 8 days who achieve permanency within 12 months of entry into foster care	29%	30%	30%	32%	33%	35%	G
Children in foster care for 12 to 23 months at the start of a 12-month period who achieve permanency	40%	40%	35%	38%	41%	38%	G
Children in foster care for 24 months, or more, at the start of a 12-month period who achieve permanency	34%	41%	32%	42%	39%	38%	G
Children who were victims of a substantiated maltreatment report during a 12-month period who were victims of another substantiated maltreatment allegation within 12 months of their initial report	14%	14%	9%	14%	14%	14%	R

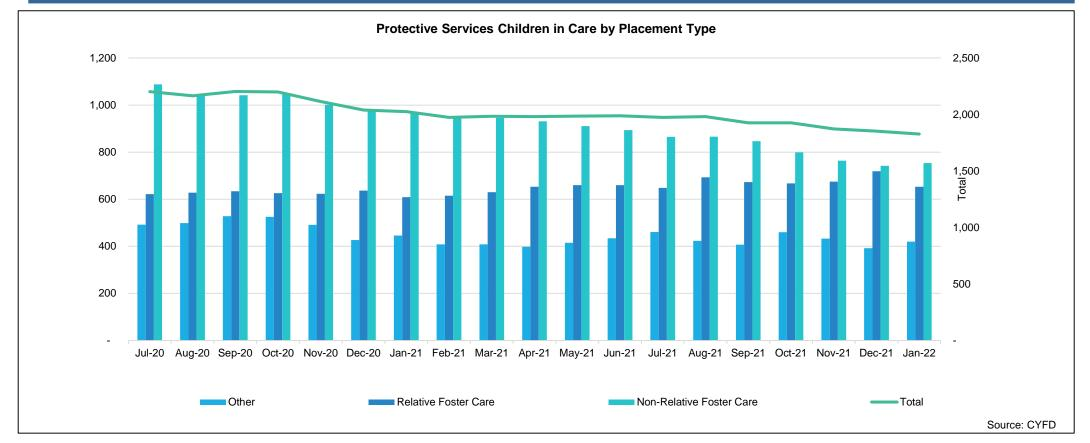


Most of CPS Spending on Out-of-Home Placements

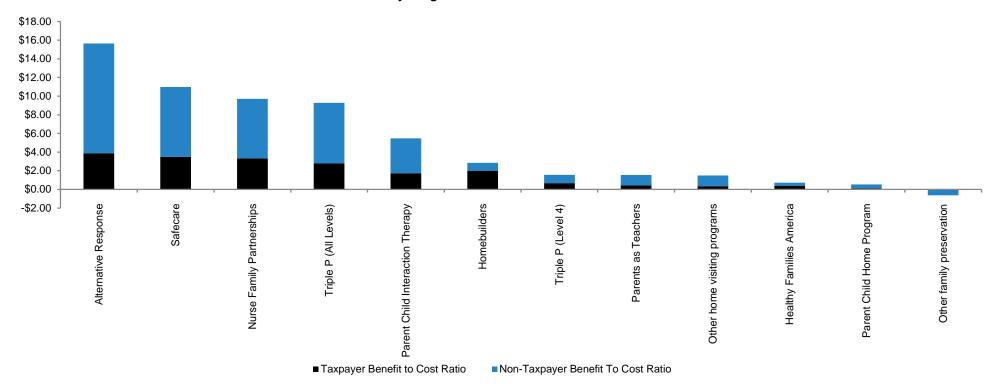




Decline in Out of Home Placement Free Up Funding



What works to get better outcomes?



Total Benefit to Cost Ratio by Program

Budget Development

CHILDREN, YOUTH AND FAMILIES DEPARTMENT

General Fund Highlevel

(in thousands)

	Executive Recommendation	LFC Recommendation	Laws 2022, Chapter 54	
24 PROTECTIVE SERVICES	1			24
25 Prior Year OpBud	98,538.4	98,538.4	98,538.4	25
26 Reduce Vacancies	3,523.5	3,623.6	3,623.6	26
27 Extended Foster Care	3,000.0	3,000.0	3,000.0	27
28 Supportive Housing	1,150.0	1,150.0	1,150.0	28
29 Repurpose Foster Spending for Prevention		(2,000.0)	(2,000.0)	29
30 Increase Early Intervention Prevention Services		2,000.0	2,000.0	30
31 Replace Federal Revenue with General Fund	4,807.9			31
32 Miscellaneous	100.1			32
33 Subtotal Current Year Base	111,119.9	106,312.0	106,312.0	33
34 % Change from OpBud	12.8%	7.9%	7.9%	34

LFC's *Legislating for Results* Framework: Evidence-Based Policy and Budgeting



- Identify priority areas and performance,
- Review programs and performance,
- Budget development,
- Implementation oversight, and
- Outcome monitoring



Two New Components of Legislating for Results Framework

Ongoing LegisSTAT meetings to focus on Performance, implementation of evidencebased interventions, and outcomes.

Parallel effort: Yearly rating of selected agencies' use of best practices in evidence + performance + data.

Goal: Make progress on high-priority agency challenges as identified by the Committee.

Goal: Strengthen agencies' capacity for high-performance government

Two New Tools for the Legislating for Results Framework

LEGISSTAT

- •LegisSTAT is an **initiative of the LFC** designed to help the committee become a more effective partner with New Mexico state agencies in continually improving agency programs and policies.
- Based on a leadership strategy known as PerformanceStat.
- LegisSTAT adapts the PerformanceStat approach to a legislative context.
- •The goal is to ensure **focused conversations** between the LFC (as a committee or subcommittee) and agency leaders about addressing high-priority agency performance challenges and opportunities.

RESULTS FOCUSED GOVERNMENT RATINGS

- Parallel effort to help establish good government best practices focused on larger service delivery agencies.
- •LFC analysts will work with agencies to rate their use of 10 of the best practices and produce an annual scorecard.
- Plan in works for ongoing training and support to for agencies implement the best practices.

NM LegisSTAT

- In August 2021, LFC launched LegisStat, first adaptation of PerformanceStat strategy to a legislative context.
- Builds on existing efforts in New Mexico around evidencebased budgeting.
- Broad goal: Strengthen collaboration with state agencies in monitoring the implementation of state programs and improve state budget decisions.



LegisSTAT adapts performance conversations to a Legislative environment

- PerformanceStat involves ongoing, regular meetings between executive leadership and departments or bureaus.
- Participants review key performance measures and diagnose performance deficits, then decide how to fix those problems.
- Examples include CitiStat in Baltimore, StateStat in Maryland (picture at right) and many others.



Motivation for LegisSTAT

• Changing the format of agency hearings.

- Strengthening a focus on key agency performance challenges.
- Better tracking priority policies and programs.
- Making discussions more data-driven.
- Sustaining a focus on key challenges over time.

Principals of LegisSTAT

- Focused: Meetings focus on most important challenges facing agencies, identified ahead of time.
- **Committee-driven:** Meetings driven by the committee chair and by members' questions; only short presentations.
- Emphasizing deeper dives: Use of follow-up questions by members to get to the root causes of problems..."the Five Whys."
- Action-oriented: Agencies ideally commit to specific actions by the next meeting, representing near-term actions even if long-term challenges.
- **Strong on accountability:** Meetings designed to start with agency updates on action items from previous meeting.
- **Collaborative:** Meetings require ongoing collaboration between legislators and agency leaders.
- Aiming for impact: Important part of the initiative's impact occurs between meetings, when agencies work to achieve action items committed to during the meetings.

LegisSTAT Briefing Materials



Public Education: Student Performance and Extended Learning

Background Information

Math and reading proficiency rates have long been key measures of student academic success. In the Martinez-Yazzie education lawsuit, the court used these metrics as benchmarks for educational sufficiency. National data suggests overall student achievement has worsened over the pandencime, increasing the urgency to help students re-engage in school and recover academically. However, school participation in interventions to make up lost instructional time—K-5 Plus and Extended Learning Time (ELT) programs—remains low. Additionally, a change in assessments for FY21 limits the state's ability to compare current performance to pre-pandencine performance.

LegisSTAT Recap. On October 28, 2021, LFC staff reported the Public Education Department (PED) lacked data on student academic performance during the pandemic, lindering the state's ability to ensure school's were serving at-rick students with appropriate interventions. Staff also reported statewide participation in K-5 Plus and ELT programs declined while student chronic absenteeism soared. In response, PED proposed requiring statewide assessments at the end of FY22. PED FY23 budget request slok keytk. S-Plus and ELT fildly funded with the interut to increase servillence.

Progress Report

Student Performance Data. On November 12, 2021, PED accelerated efforts to assess students, issuing a statewide directive to collect interim test data from all schools at the beginning, middle, and end of FY22. The department set a target deadline for submitting all assessment results by June 30, 2022.

On December 3, 2021, PED reported preliminary data on FY21 short-cycle assessments. Although not representative of the state, the results indicated student math and reading proficiency rates had fallen below pre-pandemic levels.

On May 13, 2022, PED reported beginning-of-year (BOY) and middle-of-year (MOY) interim assessment data for FY21 and FY22, showing a dip in student performance at the start of FY22. Mid-year results suggest students have improved performance slightly.

Extended Learning. On March 3, 2022, PED released details for ELT, K-5 Plus, K-12 Plus, and planning grant programs for extended learning opportunities. PED conducted regional meetings across the state, urging school leaders to add learning finie for students.

On March 9, 2022, the state enacted the 2022 GAA, providing sufficient funding to offer 73 thousand students K-5 Plus (55 percent of K-5 students) and 158 thousand students in ELT (85 percent of all students).

On April 29, 2022, PED reported 6,751 students in K-5 Plus and 136 thousand students in ELT programs budgeted for FY23, down from 8,334 students in K-5 Plus and 139 thousand students in ELT programs funded during FY22.



1 Page



elerated Grade Proficiency Rates Voley est data 40% Voley ment set 35% Voley 25% Voley Voley et-cycle 20% Voley Voley Voley August Voley V

> Chart 1.2: New Mexico 8th Grade Proficiency Rates

15%

40%

35%

30%

15%

10%

0%

Chart 1 1: New Mexico 4th

Results Focused Government

Best Practices in Leadership

Practice #1: Demonstrating that agency leadership values evidence and results

Best Practices in Evidence-Related Strategies

- □ Practice #2: Using evidence-based budgeting
- Practice #3: Developing a learning agenda
- □ Practice #4: Creating an evaluation policy
- Practice #5: Using rapid experimentation (also known as A/B testing)
- Practice #6: Implementing results-driven contracting
- □ Practice #7: Adding evidence incentives to grants

Best Practices in Performance Management

- □ Practice #8: Using performance information
- □ Practice #9: Implementing strategic planning
- Practice #10: Collaborating with other agencies or levels of government

Best Practices in Using Data

Practice #11: Expanding data sharing and usage



For More Information

- http://www.nmlegis.gov/lcs/lfc/lfcdefault.aspx
 - Session Publications Budgets
 - Performance Report Cards
 - Program Evaluations

Charles Sallee, Deputy Director Charles.Sallee@nmlegis.gov 325 Don Gaspar – Suite 101 Santa Fe, NM 87501 505-986-4550