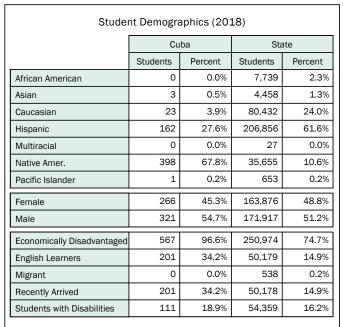


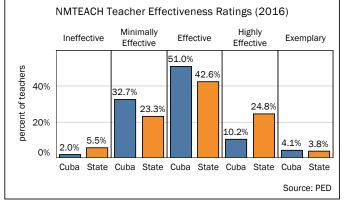
Legislative Education Study Committee School District Fact Sheet Cuba Independent School Dist. Prepared by Tim Bedeaux

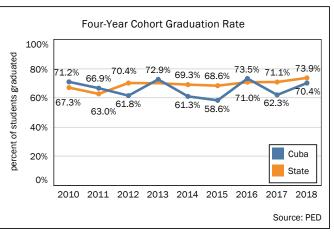


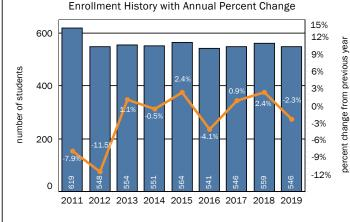
Dr. Matthew Williams Asst. Superintendent 575-289-3211 ext. 100 <u>mwilliams</u> @cuba.k12.nm.us Rhiannon Chavez Business Manager 575-289-3211 ext. 103 <u>rchavez</u> @cuba.k12.nm.us



Source: PED

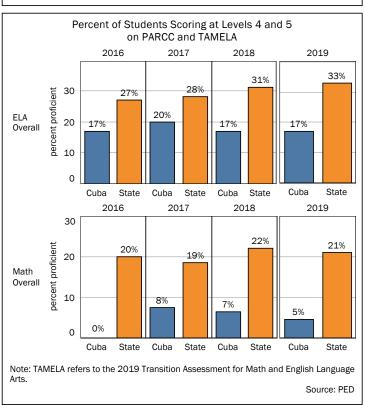






Source: PED

School Grades Summary 2012 2013 2014 2015 2016 2017 2018 Cuba Elementary D D F С F F D Cuba High D В D С В D С Cuba Middle D D D F С D D



# Source: PED

### FY18 Actual Operational Expenditures and FY19 Adjusted Operational Budget

		2018				2019			
		Cuba		State		Cuba		State	
		Expenditures	Percent of Total	Expenditures	Percent of Total	Budget	Percent of Total	Budget	Percent of Tota
Instruction	Total	\$3,032,954	47.4%	\$1,580,359,988	61.3%	\$3,316,412	44.6%	\$1,780,630,002	59.0
Support Services	Students	\$717,418	11.2%	\$253,522,388	9.8%	\$770,166	10.4%	\$300,085,782	9.9
	Instruction	\$167,237	2.6%	\$63,118,543	2.4%	\$156,450	2.1%	\$80,112,555	2.7
	General Admin.	\$321,216	5.0%	\$64,662,964	2.5%	\$419,915	5.7%	\$80,392,596	2.7
	School Admin.	\$459,312	7.2%	\$161,343,238	6.3%	\$633,336	8.5%	\$182,968,607	6.:
	Central Services	\$582,995	9.1%	\$94,200,367	3.7%	\$614,085	8.3%	\$116,841,724	3.9
	Maint. and Oper.	\$1,056,366	16.5%	\$343,579,741	13.3%	\$1,170,880	15.8%	\$398,154,886	13.
	Student Transp.			\$8,649,402	0.3%	\$221,400	3.0%	\$10,850,651	0.4
	Other	\$1,144	0.0%	\$921,073	0.0%	\$6,084	0.1%	\$43,821,569	1.5
	Total	\$3,305,687	51.7%	\$989,997,716	38.4%	\$3,992,316	53.7%	\$1,213,228,370	40.2
Non-Instructional Services	Food Service			\$2,244,225	0.1%			\$3,598,727	0.:
	Community Svc.	\$56,197	0.9%	\$908,869	0.0%	\$120,518	1.6%	\$2,062,920	0.:
	Total	\$56,197	0.9%	\$3,153,094	0.1%	\$120,518	1.6%	\$5,661,647	0.2
Capital Outlay	Total			\$4,644,404	0.2%			\$19,154,249	0.6
Grand Total		\$6,394,838	100.0%	\$2,578,155,202	100.0%	\$7,429,246	100.0%	\$3,018,674,268	100.0

Source: OBMS

2018-2019 Prekindergarten Programs						
	20	18	2019			
School	Students	Funding	Students	Funding		
Cuba Elementary	15	\$96,186	16	\$102,598		

Source: PED

### Condition and Maintenance of Facilities

wNMCI				FMAR	
School	2017	2019	2020	2020	
Cuba Elementary	5.1%	11.8%	17.0%	68.9%	
Cuba High	9.0%	13.5%	15.9%	68.9%	
Cuba Middle	11.2%	20.8%	21.0%	86.2%	

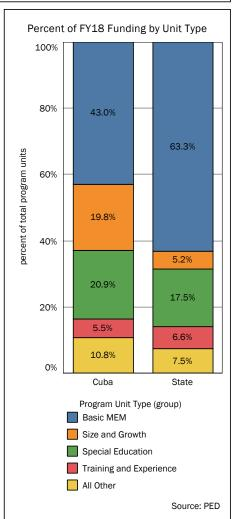
## Source: PSFA

Note: wNMCl is the weighted New Mexico condition index. Lower values denote a building in better condition. The statewide average wNMCl for FY19 was 23 percent. FMAR refers to the Facility Maintenance Assessment Report - scores are from most recent years available. FMAR of 70 percent or higher is considered satisfactory.

#### Land Valuation and Bonding Capacity As of December 31, 2018

	Cuba
Bonding Capacity	\$8,504,489
Bonds Outstanding	\$3,115,000
Total Valuation	\$141,741,479

Source: PED



"All Other" category includes at-risk, bilingual, elementary PE, National Board-certified teachers, charter school activities, home school program and activities, and save harmless units.