Federal Funding for Early Childhood Programs and Services in New Mexico

Legislative Finance Committee: May 21, 2021





New Mexico Early Childhood

Education & Care Department

Investing for tomorrow, delivering today Friday, May 21, 2021



Agenda

- Agency Overview
- Early Childhood Landscape
- Federal Relief Funding



NEW MEXICO Early Childhood Education & Care Department



Agency Overview



Vision and Mission of ECECD

Vision: All New Mexico families and young children are thriving

Mission: Optimize the health, development, education and wellbeing of babies, toddlers, and preschoolers through high-quality, community-based and family-driven early childhood programs and services

> NEW MEXICO **Early Childhood** Education & Care Department Investing for tomorrow, delivering today



Five Strategic Priorities

- Grow Investments
- Advanced a Diverse, Well Compensated, and Credentialed Workforce
- Increase Quality and Access
- Achieve Equity
- Enhance Authentic Collaboration

NEW MEXICO **Early Childhood** Education & Care Department Investing for tomorrow, delivering today



Early Childhood Landscape

Early Childhood Education: An industry on the edge

- Pre-pandemic, the child care industry was already struggling
- The public health emergency threatened to push child care providers over the edge.
- ECECD needed to take swift and decisive action to save the early childhood education and care industry that undergirds our economy.



Child Care Landscape At-A-Glance

Licensed Centers		Capacity
Total Pre-Pandemic	710	56,885
Current Total	599	49,527
Pandemic Losses	-20.45%	-7,358

Registered Homes		Capacity
Total Pre-Pandemic	1,544	9,264
Current Total	1,400	8,496
Pandemic Losses	-9.33%	-768

- Feb. 2020: 19,694 approximately children receiving child care assistance
- April 2021: approximately 12,782 children receiving child care assistance

Friday,	May	21,	202

Licensed Homes		Capacity
Total Pre-Pandemic (Family and Group)	235	2,217
Current Total (Family and Group	221	2,069
Pandemic Losses (Family and Group)	-5.96%	-148
Family Homes		Capacity
Total Pre-Pandemic	92	536
Current Total	90	521
Pandemic Losses	-2.17%	-15
Group Homes		Capacity
Total Pre-Pandemic	143	1,681
Current Total	131	1,548
Pandemic Losses	-8.39%	-133

Child Care Capacity Gaps in New Mexico

- The estimated child care capacity shortfall in New Mexico is
 23,042 licensed slots
- **60 percent of New Mexico children** have all available parents in the workforce
- There is only enough licensed child care for 86 percent of children under six with both parents working
- 14 of New Mexico's 33 counties would be classified as child care deserts. (21 percent of total population)
- There are only enough licensed child care slots for just over 50 percent of infants and toddlers with all available parents in the labor force

SOURCES: Center for American Progress April 2020 The New Mexico Child Care Gap Assessment, Bipartisan Policy Center 2020





Early Childhood Education & Care Department

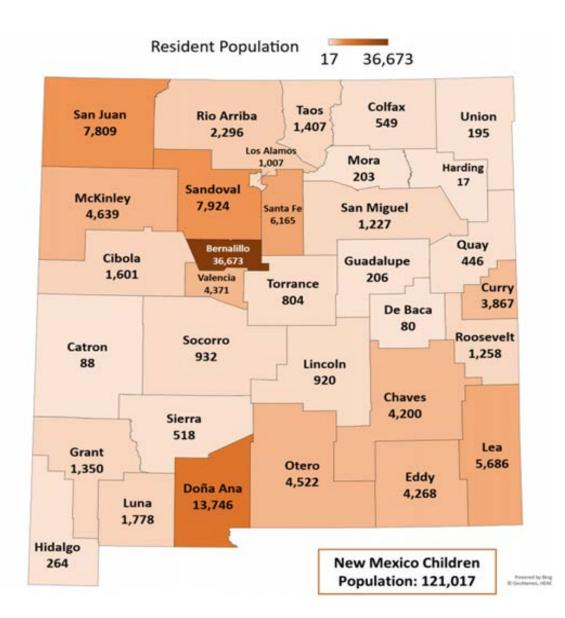
Investing for tomorrow, delivering today

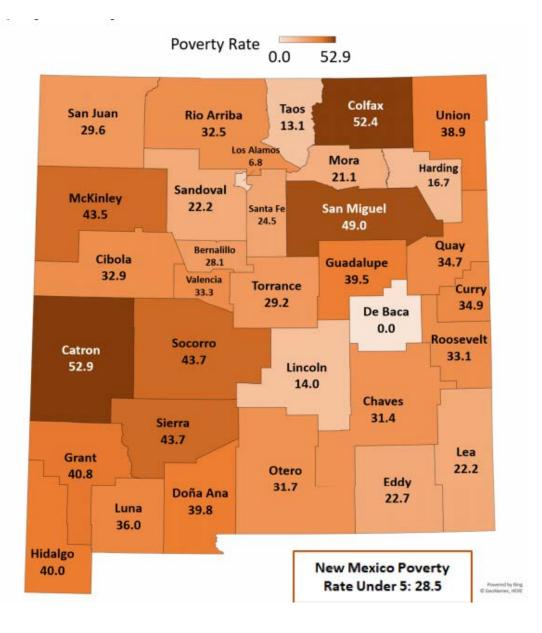
Families and Children

Total Families in New Mexico Families Living at or Below 200 Percent of Federal Poverty Level (FPL)	162,623 53,665 (33%)
Children Birth to Age 5	Living at or Below 100 Percent of FPL
Hispanic:	72,793 31.3%
Native American:	13,048 40.3%
Black/African-American:	1,063 37.1%
Asian:	1,310 Not available
Caucasian:	28,640 17.2%
Two or More Races:	9,211 32.3%
Other:	6,575 27.4%
TOTAL:	116,978 28.9%

Sources: US Census ACS, 1 year data from 2019, Table S1702; and PRB analysis of ACS data

Sources: US Census ACS, 1 year data from 2017-2019, Tables B01001 (B-I) and B17001 (B)





SCOURCE: NMHSD 2021 Data Book



Federal COVID Relief Funding

Build Back Better - Federal Stimulus

FEDERAL FUNDING	TOTAL FUNDING	OBLIGATION DEADLINE	LIQUIDATION DEADLINE
CARES Act from the Child Care and Development Block Grant (CCDBG)	\$29.4 million	Sept. 30, 2022	Sept. 2023
Governor's Emergency Education Relief Fund (GEER)	\$4.6 million	May 20, 2020	May 20, 2021
Coronavirus Response & Relief Supplemental Appropriations (CRRSA)	\$82 million	Sept. 30, 2022	Sept. 30, 2023
American Rescue Plan - CCDBG	\$123 million	Sept. 30 2023	Sept. 30 2024
American Rescue Plan Child Care Stabilization	\$197 million	Sept. 30, 2022	Sept. 30, 2023
Maternal, Infant, and Early Childhood Home Visiting Program (MIECHV)	\$368,324	Sept. 30 2023	TBA
Early Intervention Program for Infants and Toddlers (Part C)	\$1,226,000	TBA	TBA

CARES Expenditures and Encumbrances

Priority	Percent of Funding	Amount of Funding	Timing of Distribution	Individual/Program Benefits
Child Care for First Responders	8%	\$2,300,000.00	March-June	1,100 Children Served
Differential Pay (\$250)	29%	\$8,467,741.00	March and April	17,441 Children Served
Incentive Pay for EC Educators	24%	\$7,177,960.30	April, May, June	3,000 EC Professionals/month
Child Care Recovery and Stabilization Grants	19%	\$5,467,515.50	September	489 child care child businesses
Customer Service Call Center	5%	\$1,600,000.00	FY21	Process child care assistance applications
Health and Safety Mini Grant; Testing Support	9%	\$2,625,239.99	FY21	Technical assistance, resources and support, and mini grants
Health and Safety Supplies	1%	\$171,350.00	Ongoing	2,200 child care facilities
TOTAL	95%	\$27,809,806.79		

GEERS Expenditures

Priority	Amount of Funding	Timing of Distribution	Individual/Program Benefits
Programming for NM PreK	3,229,906	Jan 2021 – May 2021	Total 1296 children served in Summer Jumpstart. 1,247 children served in the 128-hours, 29 children in a tribal program and 20 children in a 64-hour option.
Home Learning Support	722,627	Jan 2021 – May 2021	Online learning programs through Waterford UPSTART and training for professionals on Brazelton Touchpoints.
Social-Emotional Support	\$722,627	Jan 2021 – May 2021	Professional Development to PreK and Head Start Staff

New Mexico CRSSA Plan

ECECD Strategic Priorities	Amount of Funding	Percent of Funding
Advance a Diverse, Well-compensated and Credentialed Workforce	\$16,220,000	20%
Increase Access and Quality	\$30,200,000	36%
Achieve Equity	\$17,200,000	21%
Enhance Authentic Collaboration	\$5,400,000	7%
Infrastructure Support for all Priorities	\$3,138,393	4%
HB2 swapped \$10 million in CRSSA for \$10 million in TANF	\$10,000,000	12%
TOTAL	\$82,158,393	100%

American Rescue Plan Fund

ECECD will allocate ARP funds in alignment with our strategic priorities

American Rescue Plan Relief Funds	Amount
Expanded Child Care Assistance	\$123,219,275
Child Care Stabilization Funds	\$197,076,860
TOTAL	\$320,296,135


More information about the New Mexico Early Childhood Education and Care Department—

Programs for Parents and Professionals: nmececd.org

Elizabeth Groginsky, ECECD Cabinet Secretary

Elizabeth.Groginsky@state.nm.us

505-231-2997





Friday, May 21, 2021