- Opportunity for New Mexico -

Athena Christodoulou
July 27, 2018

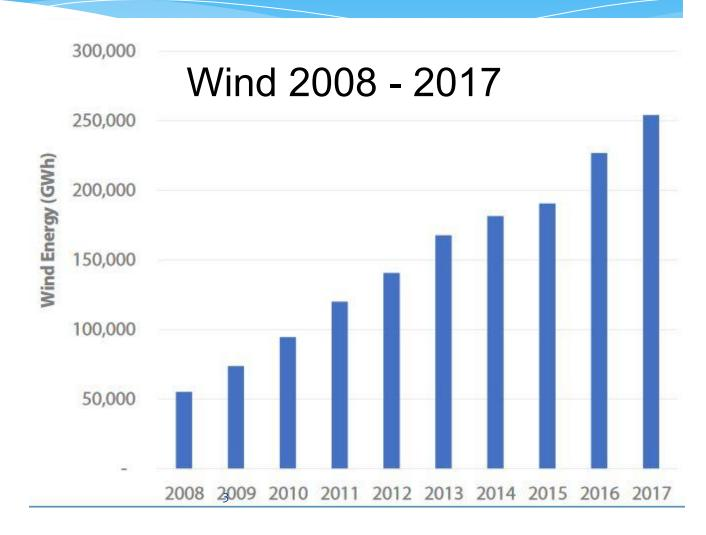


Solar Industry in New Mexico

4.3% Solar2nd solar potential in US11th wind potential US

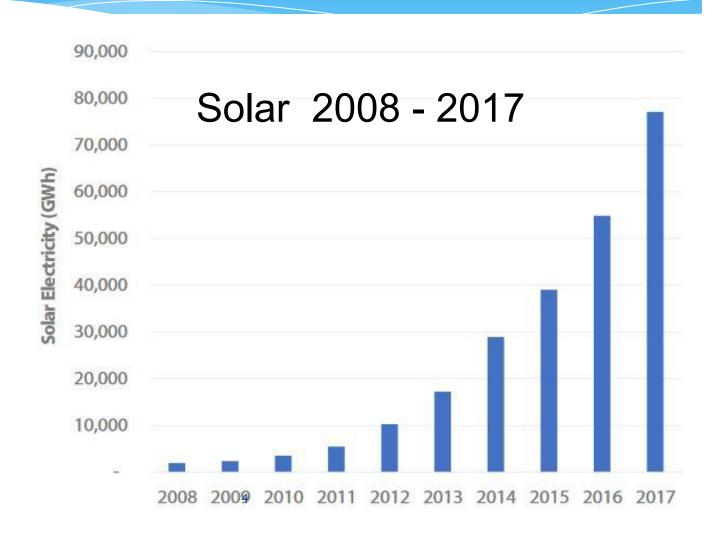
Renewable Trends

Renewables on the Rise 2018, Environment America Research & Policy Center



Renewable Trends

Renewables on the Rise 2018, Environment America Research & Policy Center



Renewable Trends - Top ten

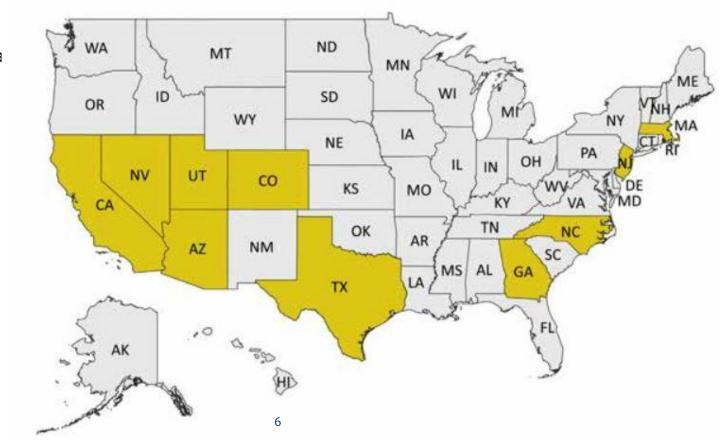
Renewables on the Rise 2018, Environment America Research & Policy Center

Wind 2008 - 2017 WA ND MT MN WI ID SD OR WY IA NE OH IL IN NV UT CO KS MO KY CA TN NC OK AR NM AZ MS AL GA LA TX AK

Renewable Trends - Top ten

Renewables on the Rise 2018, Environment America Research & Policy Center

Solar 2008 - 2017



Community Choice - Economic Engine

Competition – cleaner electric power at **lower prices** vs. utility

Partnership – CCE program



utility \$\$\$

Control – ratepayers' access to local city or county officialsmore likely to **influence pricing**

Solar Industry Will Boom

Solar and wind focus industry growth



New Jobs from

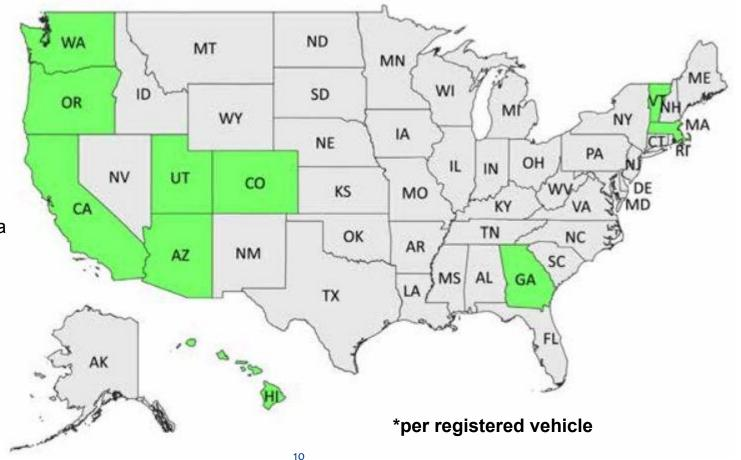
- -- equipment sales and installation
- -- power generation projects
- -- weatherization and energy efficiency jobs
- -- customer savings reinvested
- -- organization management

Solar Projects that CCE could Foster

Rooftop solar
Solar farms
Community solar
EV charging stations

Why EV charging stations?!!

EVs* 2008 - 2017



Renewables on the Rise 2018,

Environment America Research & Policy Center

Why EV charging stations?!!

EV Stations 2008 - 2017

State	Public Charging Stations (as of 26 April 2018)	Rank
California	4,320	1
Florida	1,007	2
Texas	978	3
New York	954	4
Washington	737	5
Georgia	651	6
Colorado	569	7
Massachusetts	537	8
Maryland	503	9
North Carolina	499	1110

Texas #3!

Opportunity for Albuquerque

- * Reducing bill from \$16Million/year
 - * City goal of 25% Solar by 2025 (3.75% 2015)
 - * CREBs
 - * 3% set aside
 - * Electric buses
- * Stimulating a growing economy in ALL sectors

