

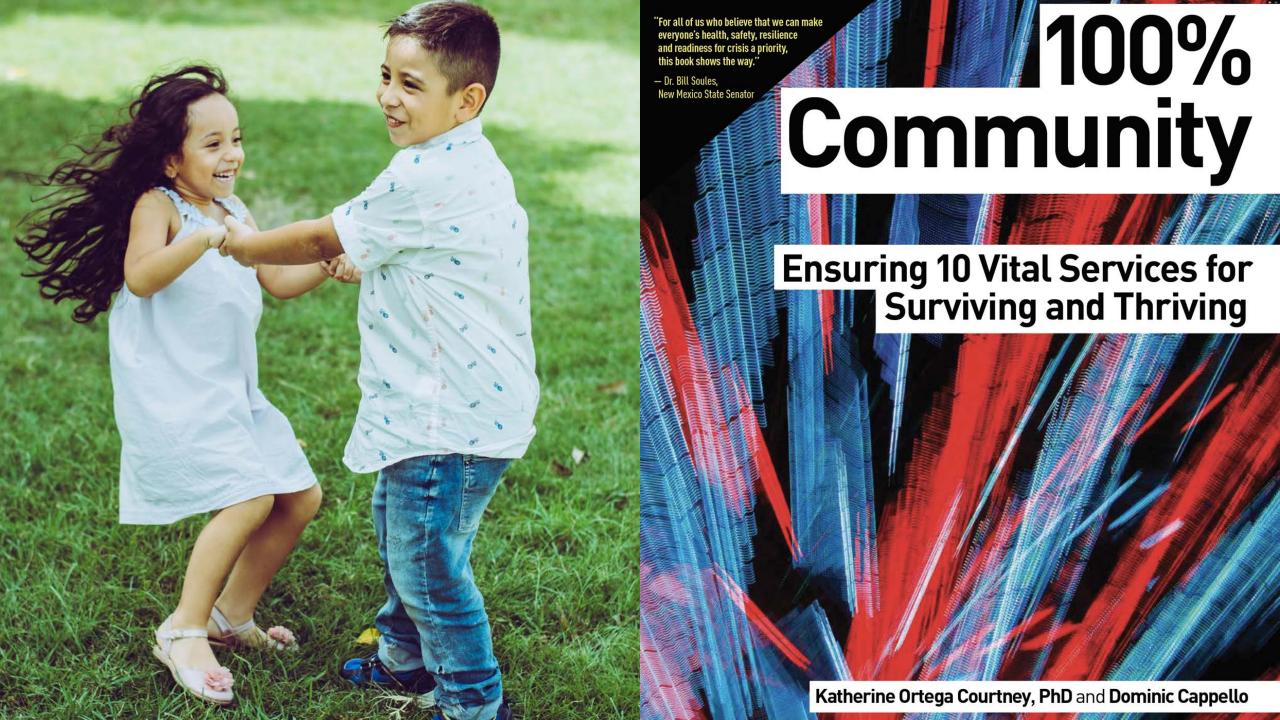




The data-driven prevention of childhood trauma and maltreatment

Katherine Ortega Courtney, PhD and Dominic Cappello

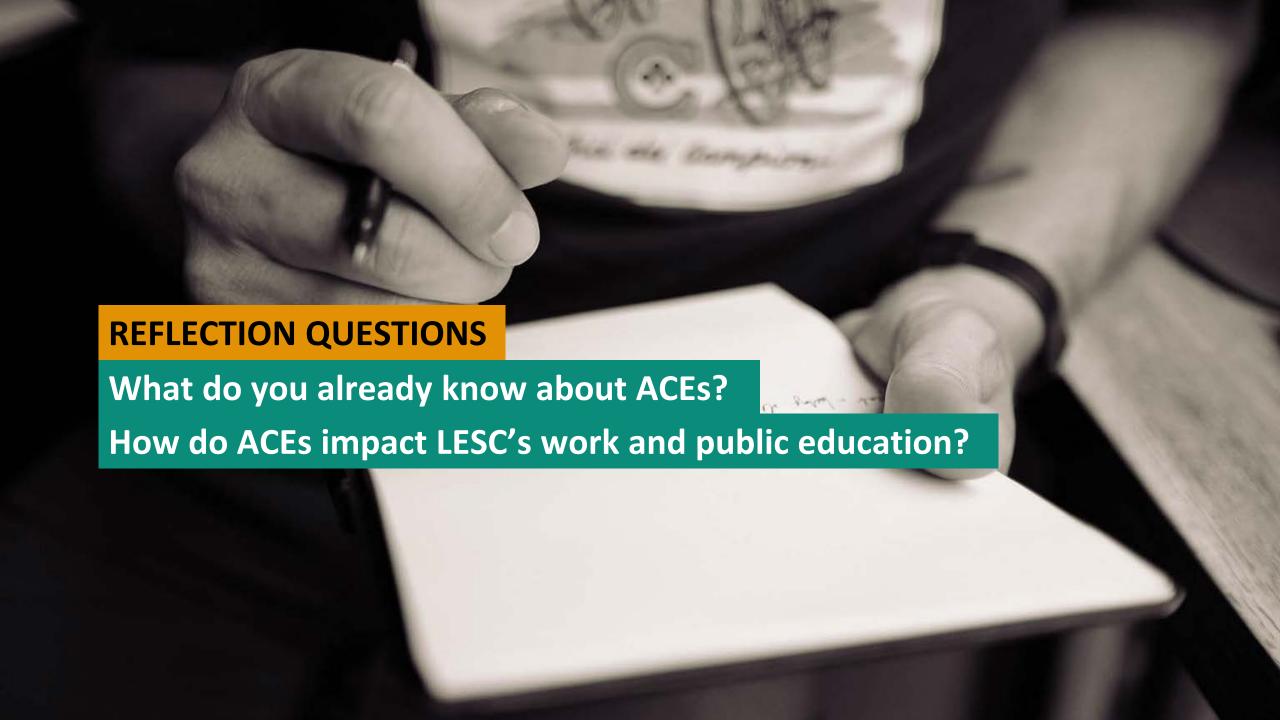




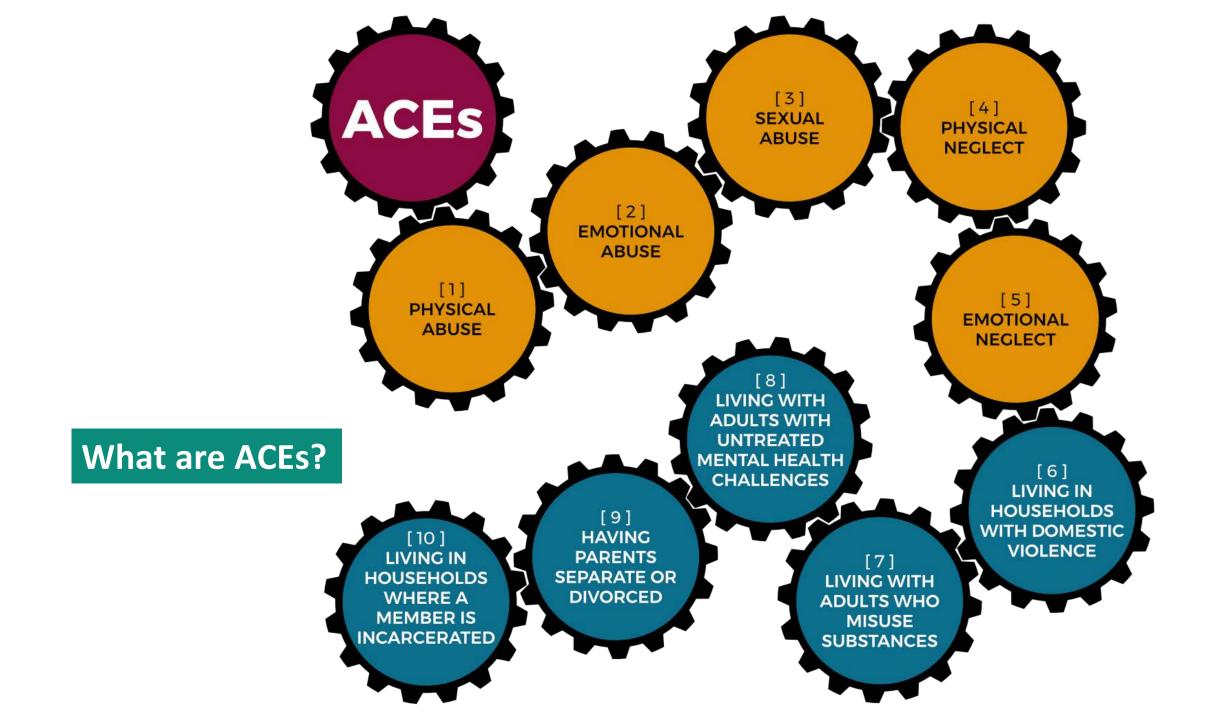


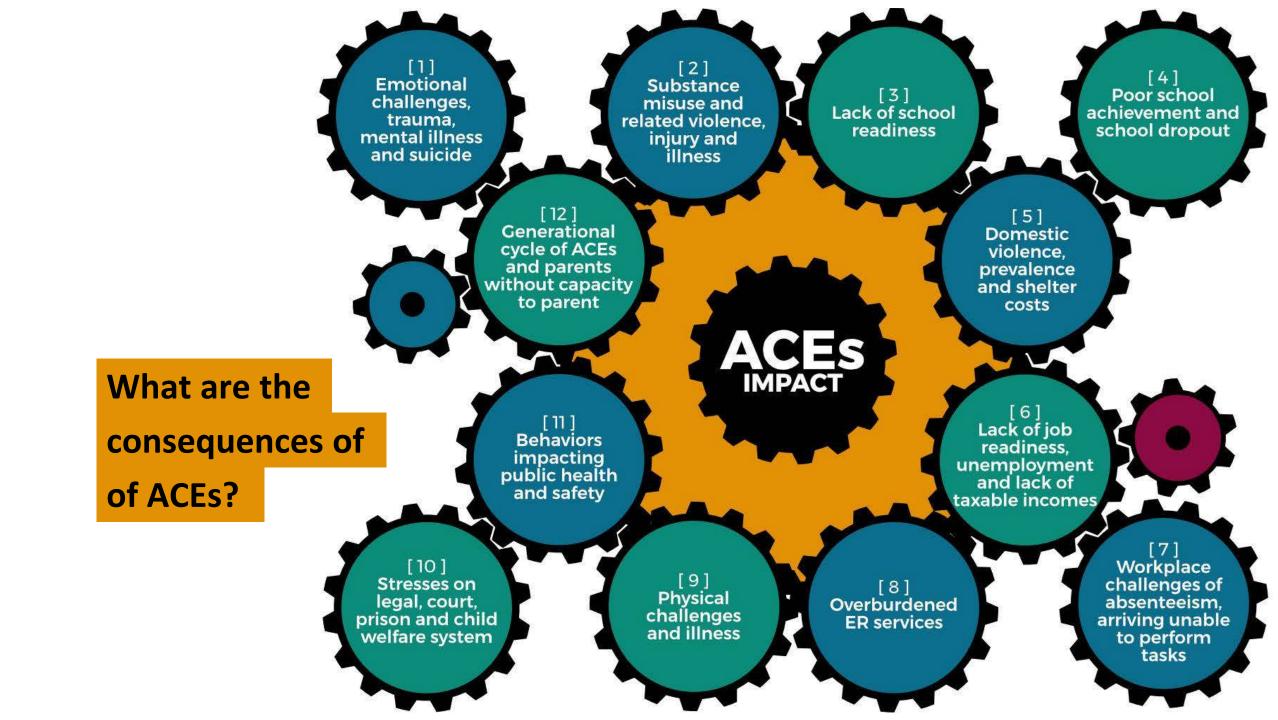
10 vital services for 100% of families





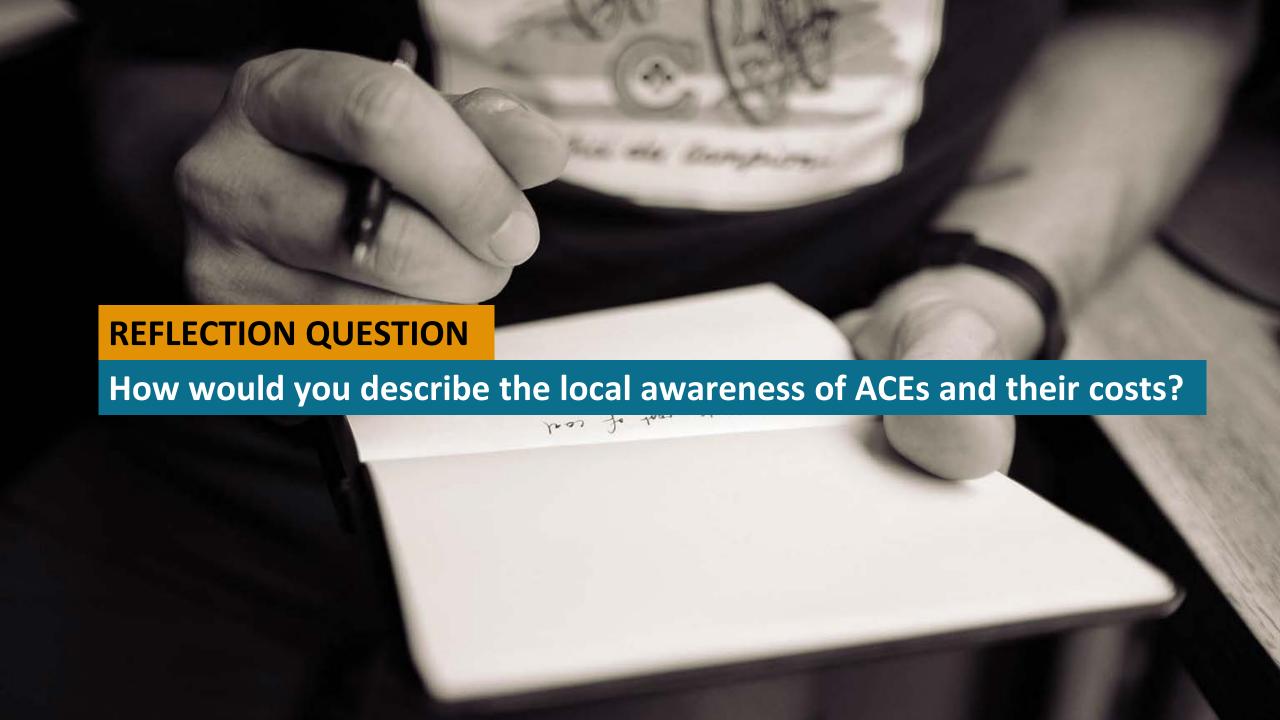








The forms of social adversity families may face in the community environment



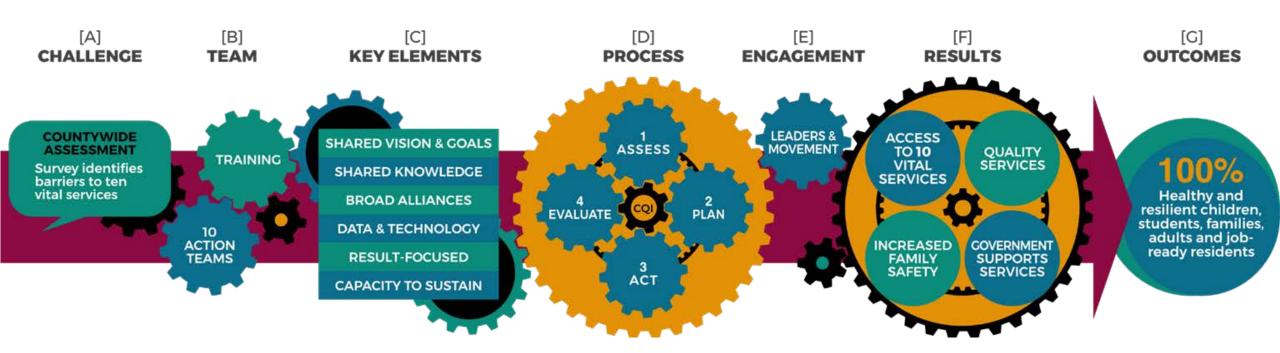


The social determinants of health



SOCIETAL (POLICY) **CHANGE COMMUNITY CHANGE** RELATIONSHIP **CHANGE INDIVIDUAL CHANGE**

The Social-Ecological Model



100% New Mexico: Framework for Change

Connecting ACEs to Support

Instructions:

Break into small groups

Choose one of the case studies to focus on

Based on ACEs, which of the 10 vital services can help prevent and treat challenges?

What are the barriers to services in your community?

ACEs and Trauma: Our Kid's Stories

These are stories about adverse childhood experiences (ACEs). Most of these adverse experiences fly under the radar of child protective services and the schools. These are fictional cases informed by our experiences working with families, students, child welfare, health care providers and community agencies.



I'm Nathan. I live in a home where my parents fought loudly for a long time and now they are divorced. We don't always have enough food to eat at the end of the month. My ACEs score is 2.



I'm Kirsty. I live in a home where a parent is a problem drinker, a parent is very sad and depressed and I sometimes feel afraid of my parents when they drink. My ACEs score is 3.



I'm Pauline. I live in a home where my mother was grabbed and bruised by my dad. When I got really sick I never saw a doctor. Sometimes my grandma who lives with us scares me when she screams out when her moods change. I feel that nobody in my family looks out for me. My ACEs score is 4.



I'm Ed. I live in a household where my mom was so sad she talked about ending her life. My parents abuse alcohol and prescription drugs. My dad insults me when he's drunk. I sometimes don't get food to eat at home. I was hit by my dad and it left marks. I have no one to protect me. Now my dad moved out. My ACEs score is 7.



I'm Sandy. My family is very loving. My best friend and neighbor Amy lives in a house where she feels that no one in her family cares about her. One night her mom's boyfriend touched her in a sexual way and scared her. She lives with a problem drinker. An adult household member is depressed. My ACEs score is o. Amy's score is 4.

100% Socorro County **Survey Report:** Identifying Barriers to Vital Services, 2020



We can ask your parents and youth about their access to vital services









Survey results at a glance

Our survey asked parents and guardians to what degree they had access to medical care and other vital services.

Socorro County, New Mexico, is a place of natural beauty, rich cultures and community-minded residents, with a history of challenges, successes and resilience. This survey asked residents about their access to the ten vital services for surviving and thriving—including timely medical care. As state, county and city leaders work to strengthen public health and economic stability, this report serves to identify barriers to the services that keep residents healthy, safe, self-sufficient and empowered to thrive. See **7 Steps to 100%** on page 14 for a plan to act on this information.



30%
of those reporting needing
the service reported
difficulty accessing
medical care:
see page 4.



38% of those reporting needing the service reported difficulty accessing behavioral health care: see page 5.



27%
of those reporting needing
the service reported
difficulty accessing
food security programs:
see page 6.



65% of those reporting needing the service reported difficulty accessing housing security programs: see page 7.



65%
of those reporting needing
the service reported
difficulty accessing
transportation:
see page 8.

We can see what percentage of residents struggle with service barriers.



of those reporting needing the service reported difficulty accessing child care services: see page 9.



14% of those reporting needing the service reported difficulty accessing early childhood education: see page 10.



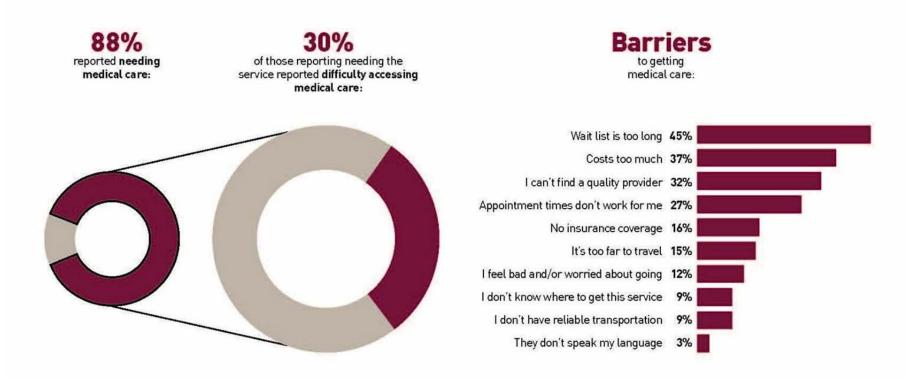
of those reporting needing the service reported difficulty accessing mental health services at school: see page 11.



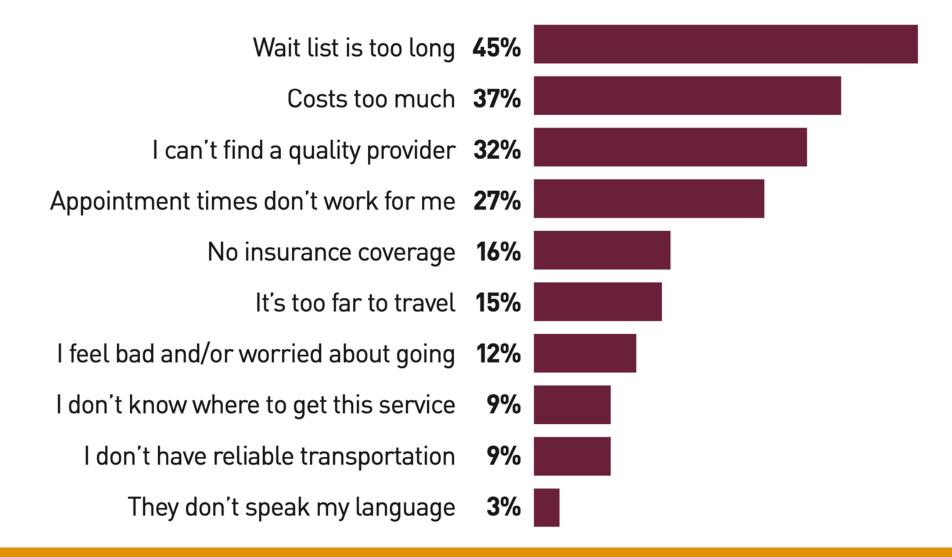
of those reporting needing the service reported difficulty accessing youth mentors: see page 12. 57%

of those reporting needing the service reported difficulty accessing job training: see page 13.

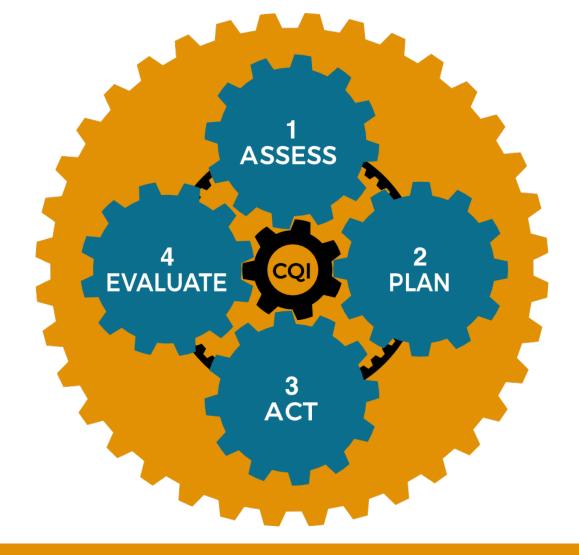
Medical Care: 30% of those needing care reported difficulty accessing it, citing waiting lists and cost as the biggest barriers



We ask about need, challenges and barriers in ten service sectors.

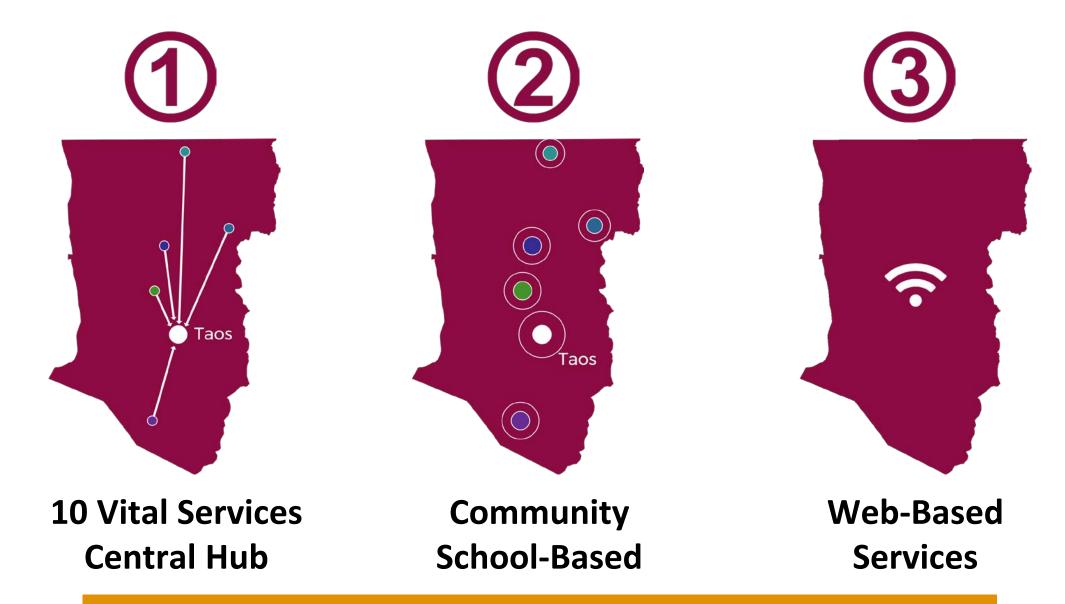


INSTRUCTIONS: We analyze data to identify barriers and set priorities. Based on these data, which barriers would you prioritize for solving?



Action is part of continuous quality improvement (CQI).

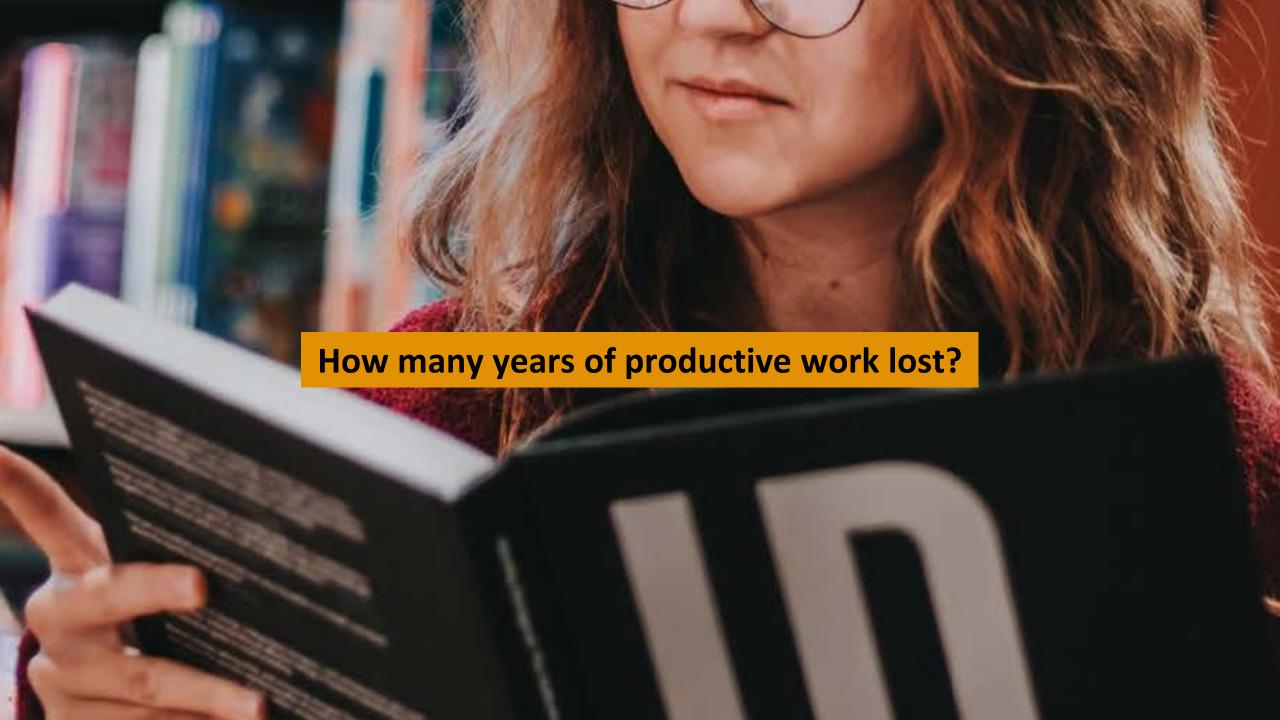
CQI guides all the work of project development to reduce barriers.



Action teams work to support our three key strategies.













100% New Mexico County Initiative Partners











BE BOLD. Shape the Future.

College of Agricultural, Consumer and Environmental Sciences

Cooperative Extension Service Extension Family and Consumer Sciences