Southwest Cheese LLC



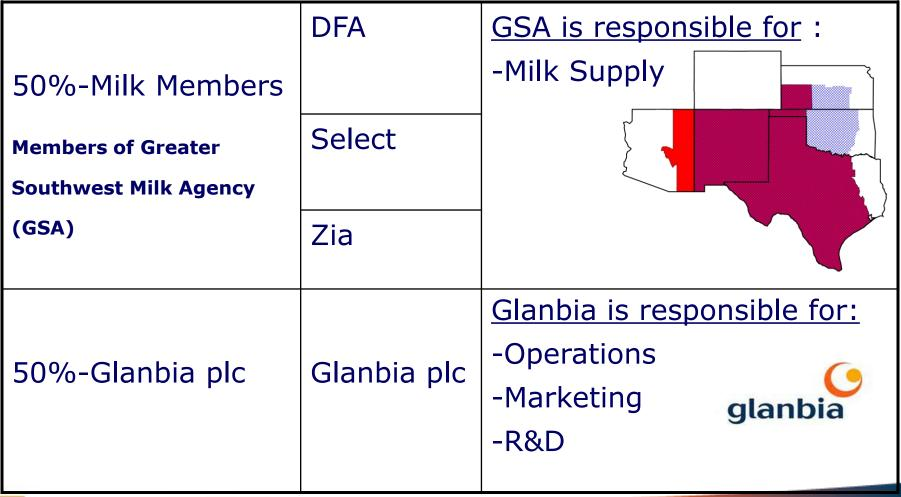
1





Who is SWC?:

Southwest Cheese Company is a Joint Venture. The partners are:





The Strategy for SWC

Joint Venture:

 Glanbia and Milk Member: clear rights, responsibilities and legal agreements regarding Milk Supply, Sales, Operations and Finance

Operational Strategy:

- Economy of scale, low cost, high quality, utilizing the Glanbia Performance System GPS
- 640 pound & 40 pound cheese products
- WPC 80 and WPI Whey products
- Long-term (20 years) milk supply agreement





SWC Milk Supply

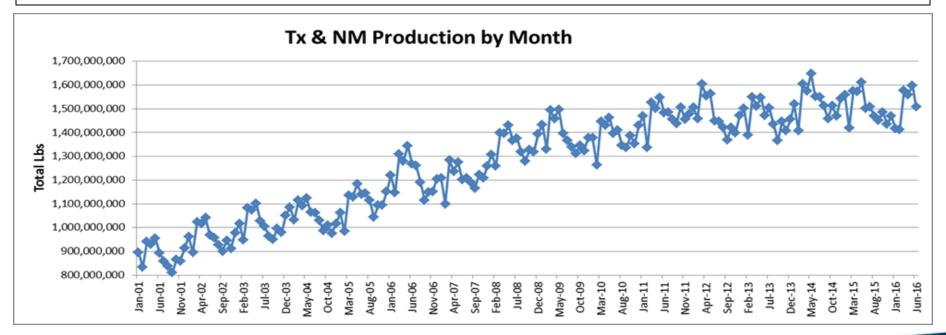
•There are 59 dairies (123,000 cows) in Curry & Roosevelt Counties within a 25 mile radius of the plant

•Milk Growth in 2014 grew due to strong on-farm profit margins

•Average farm size 2,100 cows in production

•77.5% of the milk in New Mexico is produced on the East side of the State (Curry, Roosevelt, Chaves, Eddy & Lea)

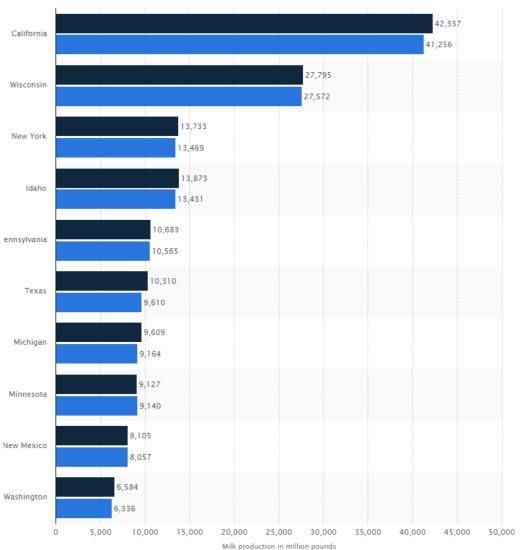
•Curry County is the new no. 1 county with 14M lbs. more milk produced with 20,000 fewer cows than Chaves County



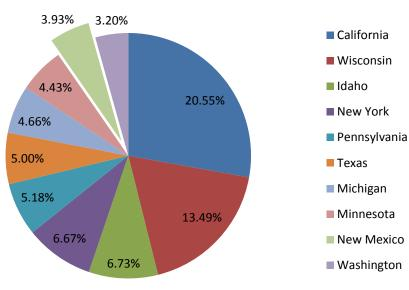


·

U.S Milk Supply



Top 10 Milk Producing States 2014 as a % of US Total



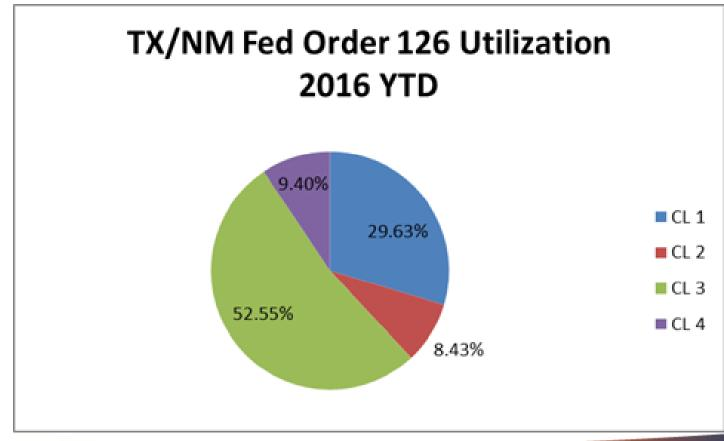


2013 🔳 2014

SWC Southwest Cheese

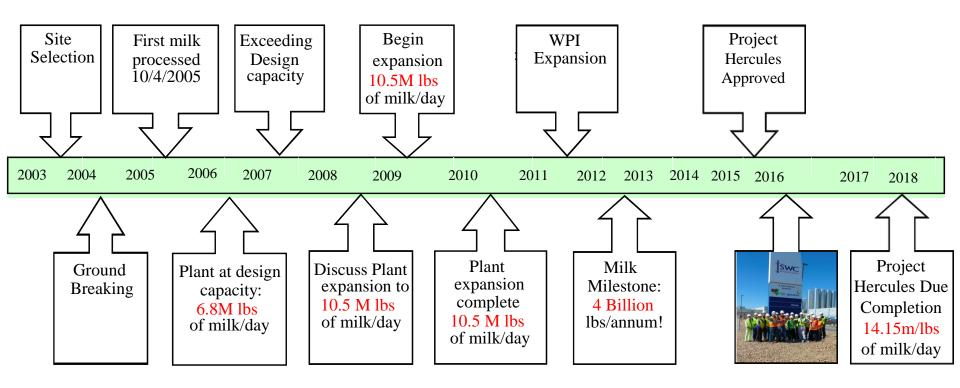
Milk Utilization in TX & NM

Milk Distribution -50% of Overall Milk used for Cheese, of which 50% goes to SWC





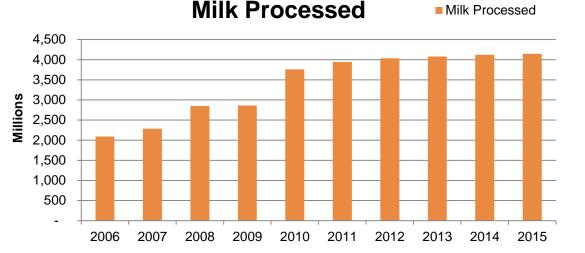
SWC Growth Timeline

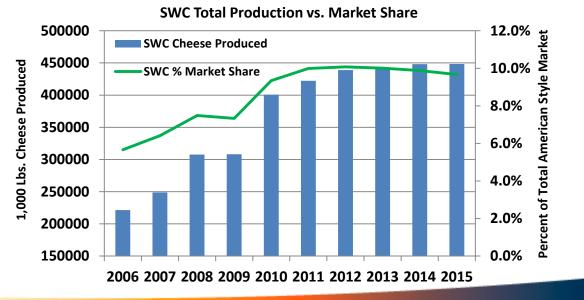




SWC Throughput

- Original capacity 2.4B lbs or 1.1B liters
- Expansion capacity 3.8B lbs or 1.7B liters
- Over 4B lbs or 1.8B liters of milk processed from 2012 onwards.
- SWC produces roughly 10% of US market share of American Style cheese.
- Produced 440M lbs or 200k metric tons of cheese in 2015- Export 50M lbs or 22.5k metric tons
- Over 12% of cheese produced was exported to 19 different countries, primarily Mexico







SWC - The Plant

- \$300 million investment-
 - Original build: \$200M
 - Expansion: \$100M
- 220 Tankers of Milk/day
- 32 truckloads of cheese/day
- 13 truckloads of whey powder/wk
- Approximately 383 employees
- Process Water Use 310k/day
- Effluent Water 1.2 Million gallons/day





SWC Produces









- Milk Processed:
- Cheese (40's/640's):
 - 40's:
 - 640's:
- WPC 80:
- WPI:
- Permeate:
- Water:



8.4m lbs or 3,800 Metric ton/week
5.3m lbs or 2,400 Metric ton/week
3.1m lbs or 1,400 Metric ton/week
370k lbs or 169 Metric ton/week
190k lbs or 88 Metric ton/week
1.1m gals or 4.2 Million Liters/wk
1.2m gals or 4.5 Million liters/day



SWC - Critical Success Factors

- People "Everyone, Everyday",: attract, train and retain well-trained, skilled, competent and highly motivated employees
- Excellence- Be the benchmark for industry standards
- Innovation- Utilize R&D, GPS, engineering to deliver maximum performance

Non-Negotiable:

- Safety provide a safe and secure work environment
- Quality Safe, consistent products.
- Sustainability- Reduce energy use, Reduce water use, Improve usefulness of wastewater effluent

Housekeeping- "Always audit ready"

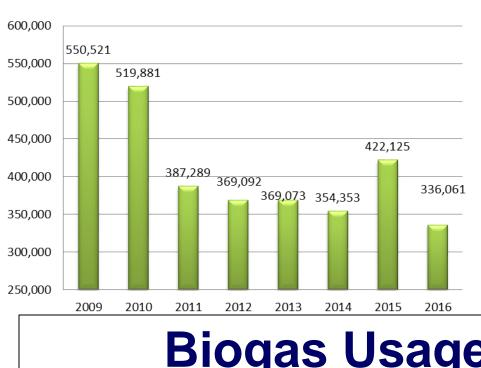


Sustainability

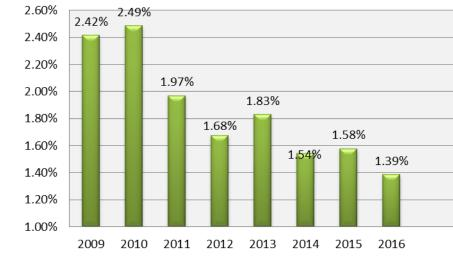
Net water generator of 900,000 gal/day!

COD to Milk Ratio

Series1



Processed Water (Gal.)/Day



Biogas Usage: <u>5% of total plant gas comes from biogas</u>





Perennial Award Winning Cheese



United States Championship Cheese Contest

US Cheese Contest:

2009- Gold 2011- Silver 2013- Gold and Bronze 2015- Bronze 2017- 4 Gold 4 Silver 2 Bronze

World Cheese Contest:

2008- Gold and Bronze 2010- Gold, Silver, and Bronze 2012- Bronze 2014- Bronze 2016- 5 Gold, 6 Silver and 2 Bronze.

2012 Customer Bulk Cheese Supplier of the year





Supplying the World with Food

50 Million Ibs. of cheese in 19 Countries in 2017

10% 25% 65%

SWC Export



Guatemala Mexico Panama

- ASPAC Australia China Indonesia Japan Philippines South Korea Taiwan Vietnam
- MENA Algeria Egypt Morocco Netherlands Saudi Arabia Turkey





Where's the cheese in the U.S?





Where's the cheese (cont.)?





Where's the whey?



Southwest Chees

Key Stakeholders

Community

 Donations in excess of \$300k+ to: Clovis Schools Foundation (\$100k/annum), United Way, PRMC (\$35k), Presbyterian Regional Medical Center, Hartley House, Clovis Music Festival, Others









• Dairy Suppliers

- 2016 Milk purchased- \$800M
- 180 Dairies (TX/NM)

Employees

- 383 People
- Average \$20+/hr







One Team, Our Team at SWC

- 10 different social and charity committees that are employee led and driven
 - Pioneer Days Rodeo
 - Red Shoe 5k
 - School Supply
 - Move it Truck Pull
 - Charity Golf Tournament
 - Employee Appreciation Dinner
 - Christmas Card Contest
 - Light Parade
 - Christmas Party
 - Children's Christmas







Project Hercules-Plant Expansion

- Increasing sq. footage by 120,000.
- Process 3 million lbs. of milk each day.
- Additional 320,000 lbs of 640 cheese/day.
- 50,000 lbs. WPI per week.
- 90,000 lbs. WPC 80 per week.
- SWC site now 510,000sq/ft. in total.
- Total 14.15 million lbs milk per day.
- 1,500,026 lbs. cheese per day.
- 230,000 lbs. WPI per week.
- 345,000 lbs. WPC 80 per week.
- 90,000 lbs. high fat WPC 80 per week.





Arial Photo May 2017

















SWC: A Partnership for Growth and Sustainability



