# **New Mexico KIDS COUNT Profile**

## National Rank (2015): 49th



Unchanged since 2014 (49th)

176,000 children

(2013)

### **Domains**

# Indicators of child well-being

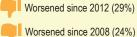


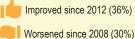
**Economic** Well-Being Children at or below the poverty level



157,000 children (2013)







Improved since 2012 (36%)

Children whose parents

lack secure employment

Children living in households with a high housing cost burden

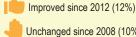


169,000 children (2013)



Worsened since 2008 (31%)

12.000 teens (2013)



Unchanged since 2008 (10%)

High school students not

graduating on time

Teens (16-19) not in

school and not working



Education

Children (3-4) not attending preschool



35.000 children



(2011-13)



Fourth graders not proficient in reading



(2013)



Eighth graders not proficient in math



(2013)





(2011-12)



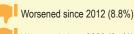
Improved since 10-11 (29%) Improved since 07-08 (33%)



Health

Low birth-weight babies

2,333 babies (2013)

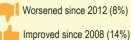


Worsened since 2008 (8.5%)

#### Children without health insurance



43,000 children (2013)



Child (1-14) and teen (15-19) death rates (per 100,000)

28

151 deaths (2013)



Improved since 2012 (36)



Improved since 2008 (40)

#### Teens who abuse alcohol or drugs



12,000 teens (2012-13)



Improved since 11-12 (9%)



Improved since 07-08 (9%)



Children in singleparent families



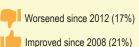
210,000 children (2013)



Children in families where household head lacks high school diploma



90.000 children (2013)



Children living in highpoverty areas



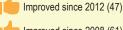
125,000 children (2009-13)



Teen (15-19) birth rate (per 1.000)



2.959 births (2013)





Improved since 2008 (61)



Source: KIDS COUNT Data Book, Annie E. Casey Foundation, multiple years NEW MEXICO VOICES FOR CHILDREN