

Overall ENMRW	e : : ejeet ee		ager open							
	Federal			Sta	te				Local	
FY2022 Funds	USBR FY2022	SAP G2320-STB	SAP 22-G1047-GF- HB2	WTB WPF-5416 (Grant Portion)	WTB WPF-5416 (Loan Portion ENMWUA)	WTB WPF-5667 (Grant Portion)	WTB WPF-5667 (Loan Portion ENMWUA)	DWSRLF ENMWUA	DWSRLF City of Clovis	EN Bu
	\$177,347,909.13	\$20,000,000.00	\$9,800,000.00	\$6,937,445.00	\$770,827.00	\$13,059,470.00	\$1,451,052.00	\$32,000,000.00	\$15,000,000.00	:
Projects										
FW3 Mod. \$5,268,546.00 (Adjusted Remaining)	\$5,268,546.00	\$0.00	\$0.00	\$0.00	\$0.00	\$0.00	\$0.00	\$0.00	\$0.00	
Remaining Funds Balance	USBR FY2022	SAP G2320-STB	SAP 22-G1047-GF- HB2	WTB WPF-5416 (Grant Portion)	WTB WPF-5416 (Loan Portion)	WTB WPF-5667 (Grant Portion)	WTB WPF-5667 (Loan Portion)	DWSRLF ENMWUA	DWSRLF City of Clovis	E B
Balance	\$172,079,363.13	\$20,000,000.00	\$9,800,000.00	\$6,937,445.00	\$770,827.00	\$13,059,470.00	\$1,451,052.00	\$32,000,000.00	\$15,000,000.00	
										Ĺ
FW1 Mod. Construction \$77,001,028.46 (\$1,500,000.00 already in account)	\$56,246,066.13	\$0.00	\$0.00	\$4,694,336.03	\$521,592.67	\$12,630,895.78	\$1,403,432.64	\$0.00	\$0.00	
Jacobs Task Order 13 \$2,492,343.30	\$0.00	\$0.00	\$0.00	\$2,243,108.97	\$249,234.33	\$0.00	\$0.00	\$0.00	\$0.00	
Remaining Funds Balance	USBR FY2022	SAP G2320-STB	SAP 22-G1047-GF- HB2	WTB WPF-5416 (Grant Portion)	WTB WPF-5416 (Loan Portion)	WTB WPF-5667 (Grant Portion)	WTB WPF-5667 (Loan Portion)	DWSRLF ENMWUA	DWSRLF City of Clovis	E B
Dalance	\$115,833,297.00	\$20,000,000.00	\$9,800,000.00	\$0.00	\$0.00	\$428,574.22	\$47,619.36	\$32,000,000.00	\$15,000,000.00	
										┡
Jacobs Task Order 7 \$106,751.49	\$0.00	\$0.00	\$0.00	\$0.00	\$0.00	\$0.00	\$0.00	\$0.00	\$0.00	
Jacobs Task Order 8 \$10,881.87	\$0.00	\$0.00	\$0.00	\$0.00	\$0.00	\$0.00	\$0.00	\$0.00	\$0.00	
Jacobs Task Order 10 \$2,909,593.51	\$0.00	\$0.00	\$0.00	\$0.00	\$0.00	\$0.00	\$0.00	\$2,134,721.71	\$0.00	
Jacobs Task Order 14 \$137,832.50	\$0.00	\$0.00	\$0.00	\$0.00	\$0.00	\$0.00	\$0.00	\$0.00	\$0.00	
Jacobs Task Order 15 \$11,724,377.00	\$8,793,282.75	\$0.00	\$1,758,656.55	\$0.00	\$0.00	\$0.00	\$0.00	\$0.00	\$1,172,437.70	
Jacobs Task Order 16 \$3,271,635	\$2,453,726.25	\$0.00	\$490,745.25	\$0.00	\$0.00	\$0.00	\$0.00	\$0.00	\$327,163.50	
Jacobs Task Order 17 \$8,831,288	\$6,623,466.00	\$0.00	\$1,324,693.20	\$0.00	\$0.00	\$0.00	\$0.00	\$0.00	\$883,128.80	ŀ
Jacobs Task Order 18 \$11,140,079.00	\$8,355,059.25	\$0.00	\$1,671,011.85	\$0.00	\$0.00	\$0.00	\$0.00	\$0.00	\$1,114,007.90	Γ

ENMWUA FY2023 Budgeted General
Fund
\$1,205,337.66
\$0.00
ENMWUA FY2023 Budgeted General Fund
\$1,205,337.66
\$0.00
\$0.00
ENMWUA FY2023 Budgeted General
Fund
\$1,205,337.66
\$106,751.49
\$10,881.87
\$774,871.80
\$137,832.50
\$0.00
\$0.00
\$0.00
\$0.00




S16,266,736.62 S0.00 S16,266,736.62 S0.00 S0					EASTERN NEW MEXICO	WATER UTILITY AUTHORITY	Y				
Jacobs Task Order 19A S16,266,726.62 S0.00 S1.0,2 S0.00	Overall ENMRW	/S Project Co	mpletion Bu	dget Spen	d-Down						
\$16.266.736.62 (WT Design) \$20.00 \$16.246.736.62 (WT Design) \$50.00		Federal			Sta	te				Local	
\$3,331,113.12 53,331,113.13 50.00<	Jacobs Task Order 19A \$16,266,736.62 (WTP Design)	\$0.00	\$16,266,736.62	\$0.00	\$0.00	\$0.00	\$0.00	\$0.00	\$0.00	\$0.00	
\$8,676,608.00 \$6,507,456.00 \$0.00 \$1.00,491,20 \$0.00 <th< td=""><td>Jacobs Task Order 19B \$3,331,113.12</td><td>\$3,331,111.38</td><td>\$0.00</td><td>\$0.00</td><td>\$0.00</td><td>\$0.00</td><td>\$0.00</td><td>\$0.00</td><td>\$0.00</td><td>\$0.00</td><td></td></th<>	Jacobs Task Order 19B \$3,331,113.12	\$3,331,111.38	\$0.00	\$0.00	\$0.00	\$0.00	\$0.00	\$0.00	\$0.00	\$0.00	
\$13,759,606.00 \$10,319,704.50 \$0.00 \$2,003,94,003 \$0.00	Jacobs Task Order 20 \$8,676,608.00	\$6,507,456.00	\$0.00	\$1,301,491.20	\$0.00	\$0.00	\$0.00	\$0.00	\$0.00	\$867,660.80	
Acquisition \$175,000.00 5	\$13,759,606.00	\$10,319,704.50	\$0.00	\$2,063,940.90	\$0.00	\$0.00	\$0.00	\$0.00	\$0.00	\$1,375,960.60	
Normaling Funds Balance USBR FV2022 SAP 62320-STB SAP 22-G1047-GF- HB2 WTB WPF-54G (Loan Portion) WTB WPF-54G (Coan Portion) WTB WPF-54G (Coan Portion)	Acquistion \$175,000.00	\$0.00	\$0.00	\$0.00	\$0.00	\$0.00	\$0.00	\$0.00	\$0.00	\$0.00	
Remaining Funds Balance USBR F 2022 SAP 6230-S1B HB2 (Grant Portion) Portion State 2430-51 State 119 of Clovis Portion	Total	\$46,383,806.13	\$16,266,736.62	\$8,610,538.95	\$0.00	\$0.00	\$0.00	\$0.00	\$2,134,721.71	\$5,740,359.30	
569,449,490.87 53,733,263.38 51,189,461.05 50.00 50.00 50.00 5428,574.22 547,619.36 529,859,78.29 59,259,640.70 I Texico Construction (\$9,608,300.00) 55,875,036.62 53,733,263.38 50.00 \$	Remaining Funds	USBR FY2022	SAP G2320-STB						DWSRLF ENMWUA	DWSRLF City of Clovis	E B
\$\$9,608,300.00 \$\$5,87,036.62 \$\$3,733,263.38 \$0.00	Dalalice	\$69,449,490.87	\$3,733,263.38	\$1,189,461.05	\$0.00	\$0.00	\$428,574.22	\$47,619.36	\$29,865,278.29	\$9,259,640.70	
\$\$9,608,300.00 \$\$5,87,036.62 \$\$3,733,263.38 \$0.00											
Remaining Funds BalanceUSBR FY2022SAP 62320-S1BHB2((Grant Portion)Portion)Portion)Portion)DWSRLF ENMWUADWSRLF City of ClovisPortionisPortionisPortionisPortionisPortionisPortionisDWSRLF ENMWUADWSRLF City of ClovisPortionisDWSRLF ENMWUADWSRLF City of ClovisPortionis<	Texico Construction \$9,608,300.00	\$5,875,036.62	\$3,733,263.38	\$0.00	\$0.00	\$0.00	\$0.00	\$0.00	\$0.00	\$0.00	
\$63,574,454.25\$0.00\$1,189,461.05\$0.00\$0.00\$428,574.22\$47,619.36\$29,865,278.29\$9,259,640.70Land Acquisition WTP, Caprock PS, Caprock Tank Elida PS \$1,075,620.00\$806,715.00\$50.00\$1,189,461.05\$50.00\$1,07,562.00\$0.00\$0.00\$428,574.22\$0.00\$0.00\$428,574.22\$47,619.36\$29,865,278.29\$9,259,640.70\$0.00\$1,189,461.05\$0.00\$1,189,461.05\$0.00\$1,189,461.05\$0.00\$1,07,562.00\$0.00\$1,07,562.00\$0.00\$1,07,562	Remaining Funds	USBR FY2022	SAP G2320-STB				,		DWSRLF ENMWUA	DWSRLF City of Clovis	E B
WTP, Caprock PS, Caprock Tank Elida PS \$1,075,620.00 Fed-\$806,715.00\$806,715.00 \$0.00\$161,343.00 \$161,343.00\$0.00\$0.00\$0.00\$0.00\$0.00\$107,562.00\$	Dalance	\$63,574,454.25	\$0.00	\$1,189,461.05	\$0.00	\$0.00	\$428,574.22	\$47,619.36	\$29,865,278.29	\$9,259,640.70	
WTP, Caprock PS, Caprock Tank Elida PS \$1,075,620.00 Fed-\$806,715.00\$806,715.00 \$0.00\$161,343.00 \$161,343.00\$0.00\$0.00\$0.00\$0.00\$0.00\$107,562.00\$											
Remaining Funds USBR FY2022 SAP G2320-STB HB2 (Grant Portion) Portion) Portion) Portion) DWSRLF ENMINOA DWSRLF City of Clovis E	Land Acquisition WTP, Caprock PS, Caprock Tank Elida PS \$1,075,620.00 Fed- \$806,715.00 State - \$161,343.00 Local - \$107,562.00	\$806,715.00	\$0.00	\$161,343.00	\$0.00	\$0.00	\$0.00	\$0.00	\$0.00	\$107,562.00	
\$62,767,739.25 \$0.00 \$1,028,118.05 \$0.00 \$0.00 \$428,574.22 \$47,619.36 \$29,865,278.29 \$9,152,078.70	Remaining Funds	USBR FY2022	SAP G2320-STB						DWSRLF ENMWUA	DWSRLF City of Clovis	E B
	Daidlike	\$62,767,739.25	\$0.00	\$1,028,118.05	\$0.00	\$0.00	\$428,574.22	\$47,619.36	\$29,865,278.29	\$9,152,078.70	

\$0.00
\$0.00
\$0.00
\$0.00
\$175,000.00
\$1,205,337.66
ENMWUA FY2023 Budgeted General Fund
\$0.00
\$0.00
ENMWUA FY2023 Budgeted General Fund
\$0.00
\$0.00
ENMWUA FY2023
Budgeted General Fund
\$0.00



Overall ENMRW	/S Project Co	mpletion Bu	dget Spen	d-Down						
	Federal			Sta	te				Local	
Easement Acquisition on Remaining Pipelines \$3,250,550.00 Fed- \$2,437,912.50 State - \$487,582.50 Local - \$325,055.00	\$2,437,912.50	\$0.00	\$487,582.50	\$0.00	\$0.00	\$0.00	\$0.00	\$0.00	\$325,055.00	
Remaining Funds Balance	USBR FY2022	SAP G2320-STB	SAP 22-G1047-GF- HB2	WTB WPF-5416 (Grant Portion)	WTB WPF-5416 (Loan Portion)	WTB WPF-5667 (Grant Portion)	WTB WPF-5667 (Loan Portion)	DWSRLF ENMWUA	DWSRLF City of Clovis	
Dalance	\$60,329,826.75	\$0.00	\$540,535.55	\$0.00	\$0.00	\$428,574.22	\$47,619.36	\$29,865,278.29	\$8,827,023.70	
Power to Facilities WTP, Caprock PS, and Elida PS \$22,258,800.00 Fed- \$16,694,100.00 State - \$3,338.820.00 Local - \$2,225,880.00	\$16,694,100.00	\$0.00	\$0.00	\$0.00	\$0.00	\$0.00	\$0.00	\$0.00	\$5,564,700.00	
Remaining Funds	USBR FY2022	SAP G2320-STB	SAP 22-G1047-GF- HB2	WTB WPF-5416 (Grant Portion)	WTB WPF-5416 (Loan Portion)	WTB WPF-5667 (Grant Portion)	WTB WPF-5667 (Loan Portion)	DWSRLF ENMWUA	DWSRLF City of Clovis	
Balance	\$43,635,726.75	\$0.00	\$540,535.55	\$0.00	\$0.00	\$428,574.22	\$47,619.36	\$29,865,278.29	\$3,262,323.70	





Overall ENMRW	/S Project Co	mpletion Bu	dget Spen	d-Down						
	Federal			Sta	te				Local	
FY 2023 Funds	FY 2023 Federal Funding Needed	FY 2023 State Funding Needed to Match						FY 2023 Local Funding Needed		
RW3 Construction \$144,766,024.00	USBR FY2022	SAP G2320-STB	SAP 22-G1047-GF- HB2	WTB WPF-5416 (Grant Portion)	WTB WPF-5416 (Loan Portion)	WTB WPF-5667 (Grant Portion)	WTB WPF-5667 (Loan Portion)	DWSRLF ENMWUA	DWSRLF City of Clovis	E B
Fed- \$108,574,508.00	\$43,635,726.75	\$0.00	\$540,535.55	\$0.00	\$0.00	\$0.00	\$0.00	\$11,214,284.30	\$3,262,323.70	
State - \$21,714,908.00 Local - \$14,476,608.00	Need for FY 2023 Fed	Need for FY 2023 to complete match State								
	\$64,938,781.25	\$21,174,372.45								L
Remaining Funds Balance	USBR FY2022	SAP G2320-STB	SAP 22-G1047-GF- HB2	WTB WPF-5416 (Grant Portion)	WTB WPF-5416 (Loan Portion)	WTB WPF-5667 (Grant Portion)	WTB WPF-5667 (Loan Portion)	DWSRLF ENMWUA	DWSRLF City of Clovis	E
Dalalice	\$0.00	\$0.00	\$0.00	\$0.00	\$0.00	\$428,574.22	\$47,619.36	\$18,650,993.99	\$0.00	Γ
Funding Needed FY 2023	Need for FY 2023 Federal	Need for FY 2023 to complete match State						Need for FY 2023 Local		
Ū	\$64,938,781.25	\$21,174,372.45						\$0.00		
RW2 Construction \$27,141,822.00 Fed- \$20,355,750.00 State - \$4,071,150.00 Local - \$3,154,064.00	\$20,355,750.00	\$4,071,150.00	\$0.00	\$0.00	\$0.00	\$0.00	\$0.00	\$3,154,064.00	\$0.00	
Remaining Funds Balance	USBR FY2022	SAP G2320-STB	SAP 22-G1047-GF- HB2	WTB WPF-5416 (Grant Portion)	WTB WPF-5416 (Loan Portion)	WTB WPF-5667 (Grant Portion)	WTB WPF-5667 (Loan Portion)	DWSRLF ENMWUA	DWSRLF City of Clovis	E B
	\$0.00	\$0.00	\$0.00	\$0.00	\$0.00	\$428,574.22	\$47,619.36	\$15,496,929.99	\$0.00	
Funding Needed FY 2023	Need for FY 2023 Federal	Need for FY 2023 to complete match State						Need for FY 2023 Local		
(cumulative)	\$85,294,531.25	\$25,245,522.45						\$0.00		

S	ENMWUA FY2023 Budgeted General Fund
	\$0.00
5	ENMWUA FY2023 Budgeted General Fund
	\$0.00
	\$0.00
5	ENMWUA FY2023 Budgeted General Fund
	\$0.00

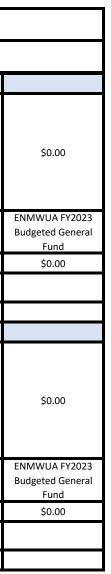


Overall ENMRW	/S Project Co	mpletion Bu	dget Spen	d-Down						
	Federal			Sta	te			Local		
RW1 Construction \$149,061,253.00 Fed- \$111,795,939.58 State - \$22,359,188.05 Local - \$14,906,125.37	\$111,795,939.58	\$22,359,188.05	\$0.00	\$0.00	\$0.00	\$0.00	\$0.00	\$14,906,125.37	\$0.00	
Remaining Funds Balance	USBR FY2022	SAP G2320-STB	SAP 22-G1047-GF- HB2	WTB WPF-5416 (Grant Portion)	WTB WPF-5416 (Loan Portion)	WTB WPF-5667 (Grant Portion)	WTB WPF-5667 (Loan Portion)	DWSRLF ENMWUA	DWSRLF City of Clovis	E
Balance	\$0.00	\$0.00	\$0.00	\$0.00	\$0.00	\$428,574.22	\$47,619.36	\$590,804.62	\$0.00	
Funding Needed FY 2023	Need for FY 2023 Federal	Need for FY 2023 to complete match State						Need for FY 2023 Local		
(cumulative)	\$197,090,470.83	\$47,604,710.50						\$0.00		
Caprock Storage Facilities Construction \$3,172,608.00 Fed- \$2,379,456.00 State - \$475,891.20 Local - \$317,260.80	\$2,379,456.00	\$475,891.20	\$0.00	\$0.00	\$0.00	\$0.00	\$0.00	\$317,260.80	\$0.00	
Remaining Funds Balance	USBR FY2022	SAP G2320-STB	SAP 22-G1047-GF- HB2	WTB WPF-5416 (Grant Portion)	WTB WPF-5416 (Loan Portion)	WTB WPF-5667 (Grant Portion)	WTB WPF-5667 (Loan Portion)	DWSRLF ENMWUA	DWSRLF City of Clovis	E B
	\$0.00	\$0.00	\$0.00	\$0.00	\$0.00	\$428,574.22	\$47,619.36	\$273,543.82	\$0.00	
Funding Needed FY 2023	Need for FY 2023 Federal	Need for FY 2023 to complete match State						Need for FY 2023 Local		
(cumulative)	\$199,469,926.83	\$48,080,601.70						\$0.00		

\$0.00	
ENMWUA FY2023	
Budgeted General Fund	
\$0.00	
\$0.00	
ENMWUA FY2023	
ENMWUA FY2023 Budgeted General	
ENMWUA FY2023	
ENMWUA FY2023 Budgeted General Fund	




Overall ENMRW	/S Project Co	mpletion Bu	dget Spen	d-Down					
	Federal			Sta	te				Local
Caprock Booster Pump Station Construction \$32,898,100 Fed- \$24,673,575.00 State - \$4,934,715.00 Local - \$3,289,810.00	\$24,673,575.00	\$4,934,715.00	\$0.00	\$0.00	\$0.00	\$0.00	\$0.00	\$3,289,810.00	\$0.00
Remaining Funds	USBR FY2022	SAP G2320-STB	SAP 22-G1047-GF- HB2	WTB WPF-5416 (Grant Portion)	WTB WPF-5416 (Loan Portion)	WTB WPF-5667 (Grant Portion)	WTB WPF-5667 (Loan Portion)	DWSRLF ENMWUA	DWSRLF City of Clovis
Balance	\$0.00	\$0.00	\$0.00	\$0.00	\$0.00	\$428,574.22	\$47,619.36	\$0.00	\$0.00
Funding Needed FY 2023	Need for FY 2023 Federal	Need for FY 2023 to complete match State						Need for FY 2023 Local	
(cumulative)	\$224,143,501.83	\$53,015,316.70						\$3,016,266.18	
Intake Pump Station Construction \$26,120,556 Fed- \$19,590,417.00 State - \$3,918,083.40 Local - \$2,612,055.60	\$19,590,417.00	\$3,918,083.40	\$0.00	\$0.00	\$0.00	\$0.00	\$0.00	\$2,612,055.60	\$0.00
Remaining Funds Balance	USBR FY2022	SAP G2320-STB	SAP 22-G1047-GF- HB2	WTB WPF-5416 (Grant Portion)	WTB WPF-5416 (Loan Portion)	WTB WPF-5667 (Grant Portion)	WTB WPF-5667 (Loan Portion)	DWSRLF ENMWUA	DWSRLF City of Clovis
	\$0.00	\$0.00	\$0.00	\$0.00	\$0.00	\$428,574.22	\$47,619.36	\$0.00	\$0.00
Funding Needed FY 2023	Need for FY 2023 Federal	Need for FY 2023 to complete match State						Need for FY 2023 Local	
(cumulative)	\$243,733,918.83	\$56,933,400.10						\$5,628,321.78	






Overall ENMRW	/S Project Co	mpletion Bu	dget Spen	d-Down					
	Federal			Sta	te				Local
Elida Pump Station Construction \$1,359,396.00 Fed- \$1,019,547.00 State - \$203,909.40 Local - \$135,939.60	\$1,019,547.00	\$203,909.40	\$0.00	\$0.00	\$0.00	\$0.00	\$0.00	\$135,939.60	\$0.00
Remaining Funds Balance	USBR FY2022	SAP G2320-STB	SAP 22-G1047-GF- HB2	WTB WPF-5416 (Grant Portion)	WTB WPF-5416 (Loan Portion)	WTB WPF-5667 (Grant Portion)	WTB WPF-5667 (Loan Portion)	DWSRLF ENMWUA	DWSRLF City of Clovis
Balance	\$0.00	\$0.00	\$0.00	\$0.00	\$0.00	\$428,574.22	\$47,619.36	\$0.00	\$0.00
Funding Needed FY 2023	Need for FY 2023 Federal	Need for FY 2023 to complete match State						Need for FY 2023 Local	
(cumulative)	\$244,753,465.83	\$57,137,309.50						\$5,764,261.38	
Elida Lateral Construction \$32,253,345 Fed- \$24,190,008.75 State - \$4,838,001.75 Local - \$3,225,334.50	\$24,190,008.75	\$4,838,001.75	\$0.00	\$0.00	\$0.00	\$0.00	\$0.00	\$3,225,334.50	\$0.00
Remaining Funds Balance	USBR FY2022	SAP G2320-STB	SAP 22-G1047-GF- HB2	WTB WPF-5416 (Grant Portion)	WTB WPF-5416 (Loan Portion)	WTB WPF-5667 (Grant Portion)	WTB WPF-5667 (Loan Portion)	DWSRLF ENMWUA	DWSRLF City of Clovis
	\$0.00	\$0.00	\$0.00	\$0.00	\$0.00	\$428,574.22	\$47,619.36	\$0.00	\$0.00
Funding Needed FY 2023	Need for FY 2023 Federal	Need for FY 2023 to complete match State						Need for FY 2023 Local	
(cumulative)	\$268,943,474.58	\$61,975,311.25						\$8,989,595.88	





Overall ENMRW	/S Project Co	mpletion Bu	dget Spen	d-Down					
	Federal			Sta	te				Local
FY 2023 Engineering, Services During Construction \$30,000,000 Fed- \$22,500,000.00 State - \$4,500,000.00 Local - \$3,000,000.00	\$22,500,000.00	\$4,500,000.00	\$0.00	\$0.00	\$0.00	\$0.00	\$0.00	\$3,000,000.00	\$0.00
Remaining Funds Balance	USBR FY2022	SAP G2320-STB	SAP 22-G1047-GF- HB2	WTB WPF-5416 (Grant Portion)	WTB WPF-5416 (Loan Portion)	WTB WPF-5667 (Grant Portion)	WTB WPF-5667 (Loan Portion)	DWSRLF ENMWUA	DWSRLF City of Clovis
Dalalice	\$0.00	\$0.00	\$0.00	\$0.00	\$0.00	\$428,574.22	\$47,619.36	\$0.00	\$0.00
Funding Needed FY 2023	Need for FY 2023 Federal	Need for FY 2023 to complete match State						Need for FY 2023 Local	
(cumulative)	\$291,443,474.58	\$66,475,311.25						\$11,989,595.88	
FY 2024 Funds	FY 2024 Federal Funding Needed	FY 2024 State Funding Needed to Match						FY 2024 Local Funding Needed	
Water Treatment Plant Construction \$156,304,512.00 Fed- \$117,228,384.00 State - \$23,445,676.80 Local - \$15,630,451.20	\$117,228,384.00	\$23,445,676.80	\$0.00	\$0.00	\$0.00	\$0.00	\$0.00	\$15,630,451.20	\$0.00
Remaining Funds Balance	USBR FY2022	SAP G2320-STB	SAP 22-G1047-GF- HB2	WTB WPF-5416 (Grant Portion)	WTB WPF-5416 (Loan Portion)	WTB WPF-5667 (Grant Portion)	WTB WPF-5667 (Loan Portion)	DWSRLF ENMWUA	DWSRLF City of Clovis
	\$0.00	\$0.00	\$0.00	\$0.00	\$0.00	\$428,574.22	\$47,619.36	\$0.00	\$0.00
Funding Needed FY 2024	Need for FY 2024 Federal	Need for FY 2024 to complete match State						Need for FY 2024 Local	
(cumulative)	\$117,228,384.00	\$23,445,676.80						\$15,630,451.20	





				EASTERN NEW MEXICO	WATER UTILITY AUTHORIT	I				
Overall ENMRW	'S Project Co	mpletion Bu	dget Spen	d-Down						
	Federal	State					Local			
Ultimate Buildout \$7,835,065.00 Fed- \$5,876,298.75 State - \$1,175,259.75 Local - \$783,506.50	\$5,876,298.75	\$1,175,259.75	\$0.00	\$0.00	\$0.00	\$0.00	\$0.00	\$783,506.50	\$0.00	
Remaining Funds Balance	USBR FY2022	SAP G2320-STB	SAP 22-G1047-GF- HB2	WTB WPF-5416 (Grant Portion)	WTB WPF-5416 (Loan Portion)	WTB WPF-5667 (Grant Portion)	WTB WPF-5667 (Loan Portion)	DWSRLF ENMWUA	DWSRLF City of Clovis	E
	\$0.00	\$0.00	\$0.00	\$0.00	\$0.00	\$428,574.22	\$47,619.36	\$0.00	\$0.00	
Funding Needed FY 2024 (cumulative)	Need for FY 2024 Federal	Need for FY 2024 to complete match State						Need for FY 2024 Local		
	\$123,104,682.75	\$24,620,936.55						\$16,413,957.70		
FY 2024 Engineering, Services During Construction \$15,570,885.45 Fed- \$11,678,164.09 State - \$2,335,632.82 Local - \$1,557,088.55	\$11,678,164.09	\$2,335,632.82	\$0.00	\$0.00	\$0.00	\$0.00	\$0.00	\$1,557,088.55	\$0.00	
Remaining Funds Balance	USBR FY2022	SAP G2320-STB	SAP 22-G1047-GF- HB2	WTB WPF-5416 (Grant Portion)	WTB WPF-5416 (Loan Portion)	WTB WPF-5667 (Grant Portion)	WTB WPF-5667 (Loan Portion)	DWSRLF ENMWUA	DWSRLF City of Clovis	E
	\$0.00	\$0.00	\$0.00	\$0.00	\$0.00	\$428,574.22	\$47,619.36	\$0.00	\$0.00	
Funding Needed FY 2024 (cumulative)	Need for FY 2024 Federal	Need for FY 2024 to complete match State						Need for FY 2024 Local		
	\$134,782,846.84	\$26,956,569.37						\$17,971,046.25		
Funding Needed FY 2023 and 2024 Total (cumulative)	Need for FY 2023 and 2024 Federal	Need for FY 2023 and 2024 to complete match State						Need for FY 2023 and 2024 Local		
	\$426,226,321.42	\$93,431,880.62						\$29,960,642.13		
Overmatch (Pre-Award Allowable 2003 through 2012)	Overmatch Total (50% Pre-Award) - Increase	Overmatch State (50% Pre- Award) - Decrease						Overmatch Local (50% Pre-Award) - Decrease		
	\$10,814,571.00	\$5,407,285.50						\$5,407,285.50		
Funding Needed FY 2023 and 2024 Total (after Pre-	Need for FY 2023 and 2024 Federal	Need for FY 2023 and 2024 to complete match State						Need for FY 2023 and 2024 Local		
award)	\$437,040,892.42 Overmatch Total FW2 (Increase)	\$88,024,595.12 Overmatch State FW2 (Decrease)						\$24,553,356.63 Overmatch Local FW2 (Decrease)		

\$0.00
ENMWUA FY2023 Budgeted General Fund
\$0.00
\$0.00
ENMWUA FY2023 Budgeted General Fund
\$0.00



Overall ENMRW	/S Project Co	mpletion Bu	dget Spen	d-Down						
	Federal	State						Local		
Overmatch (FW2)	\$8,669,014.56	\$7,022,576.01						\$1,646,438.55		
Funding Needed FY 2023 and 2024 Total (after pre- award and FW2)	2024 Federal	Need for FY 2023 and 2024 to complete match State						Need for FY 2023 and 2024 Local		
	\$445,709,906.98	\$81,002,019.11						\$22,906,918.08		
Overmatch (Intake)	Overmatch Total Intake (Increase)	Overmatch State Intake (Decrease)						Overmatch Local Intake (Decrease)		
	\$4,343,475.86	\$3,984,628.30						\$358,847.56		
Funding Needed FY 2023 and 2024 Total (after pre- award, FW2 and Intake)		Need for FY 2023 and 2024 to complete match State						Need for FY 2023 and 2024 Local		
	\$450,053,382.84	\$77,017,390.81						\$22,548,070.52		

